Who We Are

About Us

HBC Online was developed by Hartlepool Borough Council's Digital Services team, in partnership with Granicus.

Contact Us

Digital & Customer Services
Hartlepool Borough Council
Civic Centre
Victoria Road
Hartlepool
TS24 8AY



HARTLEPOOL BOROUGH COUNCIL

HBC Online

Creating a shortcut

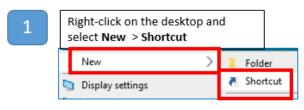
Getting started

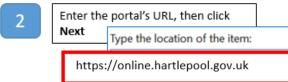
This guide will show you how to access HBC Online and create shortcuts to it on your device.

You can access HBC Online by following this URL:

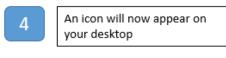
https://online.hartlepool.gov.uk







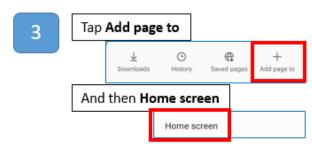








- Open the website or web page you want to pin to your home screen: https://online.hartlepool.gov.uk
- Tap the menu icon (3 lines or dots in either upper right-hand, or lower right-hand corner)

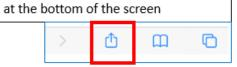




You will now see the Portal's shortcut on your device's home screen

- Open the **Safari** app
- Enter the URL into the address bar and press GO:
 https://online.hartlepool.gov.uk

Press the box with the arrow point up



- Scroll down the list and select Add to home screen

 Add to Favourities

 Find on Page

 Add to Home Screen
- Press **Add** in the top right-hand corner of the screen

 Cancel Add to Home Screen Add
- You will now see the Portal's shortcut on your device

Please note:

There are many different makes and models of mobile devices. Instructions for adding shortcuts to the desktop or home screen may vary from those given here.