

What is this consultation about?

The Council is considering whether to introduce a new licensing scheme, which would require private landlords owning properties in certain areas of the town to obtain a licence to rent out their property.

There are nine areas across the town that we are proposing should be in the Selective Licensing scheme. The map over the page shows the area that is likely to affect you the most.

It is important we understand any problems in the area resulting from the way private rented properties are managed and whether local residents who live in this area, who are over the age of 16, feel a Selective Licensing scheme is required. It is also important to establish if the introduction of a scheme is the most appropriate action to take, to assist with reducing or eliminating the problems.

As a thank you for completing this questionnaire and taking part in this consultation you will be entered into a <u>free</u> prize draw to win High Street Gift Vouchers. You have three chances to win:-

1ST PRIZE:	2ND PRIZE:	3RD PRIZE:
£75 High Street Gift Voucher	£50 High Street Gift Voucher	£25 High Street Gift Voucher

How do I have my say?

We are seeking to engage with all those who could be affected by the proposed licensing scheme and welcome your views and opinions. We would therefore be very grateful if you could spare around **ten minutes** to complete the questionnaire and return it in the pre-paid envelope provided (no stamp required).

Alternatively the questionnaire can be filled in online at: www.surveymonkey.com/s/hbc-selectivelicensing-resident14



The deadline for all responses is 31st August 2014.

Everything you tell us in your answers to this questionnaire will be kept **confidential** and **anonymous**. The information you provide will be held securely and will not be passed on to anyone else or disclosed to any other organisations. It will not be used for any purposes other than this consultation. Please rest assured that no-one will be able to identify you or your views in the analysis of this consultation or the final report.

Your answers will help the Council form a decision about the way forward with the proposed scheme.

If you would like this information in another language or format please ask us.



What is Selective Licensing?

Selective licensing can be used by the Council where it can be proven that an area is suffering significant and persistent problems caused by anti-social behaviour and some or all of the private landlords within the area are failing to take appropriate action to combat the problem and / or the area is, or likely to become, an area of low housing demand.

All private landlords renting properties in the specific areas covered by the scheme would need to hold a licence, for each property, in order to begin to or continue to operate. A landlord would be charged a fee for a licence for each property covered by the scheme. Anyone that lives in a house or flat that they own would not need a licence.

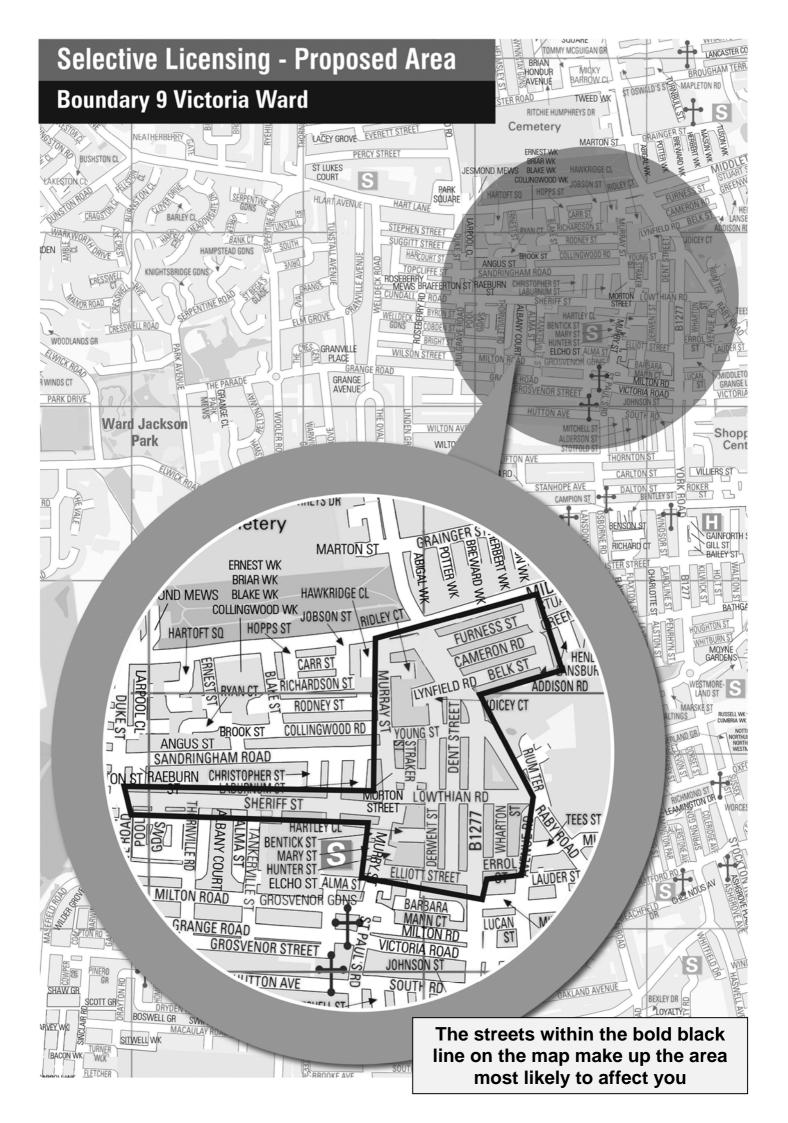
To qualify for a licence, a landlord must be able to demonstrate that they are acting within the law and are taking all reasonable steps to manage their properties effectively.

Penalties for either renting out a property without a licence, or failing to comply with the licence conditions imposed, can be pursued by the Council. This can include a fine and in extreme circumstances, the Council can take over the management of the property.

It aims to raise the standards of privately rented properties that fail to meet satisfactory levels of property and tenancy management, as well as working and supporting landlords with property and tenancy related issues, to ensure landlords are acting within the law and taking all reasonable steps to manage their properties effectively.

Selective licensing can be used alongside other initiatives to help improve the way private rented properties are managed by landlords and encourage best practice.

Please visit the Council's website for further details about selective licensing and to find out what other areas are being proposed: <u>www.hartlepool.gov.uk/selectivelicensing</u>



Part 1: Consultation Questionnaire

Q1 What is the name of the street you live in? PLEASE WRITE IN THE SPACE PROVIDED BELOW (HOUSE NO. NOT REQUIRED)

PB9

Q2		you lived at this a ✓) ONE BOX ONL				
	Less than a year	1 year but less than 2 years	2 years but less than 5 years	5 and $^{\prime}$	ween 10 years	More than 10 years
	10%	6%	13%	18	3%	53%
Q3		ou intend to remai ✓) ONE BOX ONL	n living at your currei Y	nt address	s? (n=148))
			Less than a	a year 59	% (pleas	e continue to Q4)
			1 year but less than 5	years 11	% (pleas	e continue to Q4)
			More than 5	years 19	% (pleas	e continue to Q4)
			I have no plans to	move 83	% (pleas	e continue from Q5)
	13 comments					
	<u>13 comments</u>			(continue d	on a separa	ate sheet if necessary,
Q5	How satisfied o	r dissatisfied are ∕) ONE BOX ONL	you with your area as	•	•	
	How satisfied o			s a place to	•	
	How satisfied o	✓) ONE BOX ONL'	Y Neither satisfied	s a place to Dissa	o live? (n	=150)
	How satisfied of PLEASE TICK (* /ery satisfied 9% Have you expense your area, over social behaviou	✓) ONE BOX ONL Satisfied 31%	Neither satisfied nor dissatisfied 18% ems or issues with a r for example, persister y)? (n=149)	s a place to Dissa 2: neighbour	b live? (n atisfied 5% ing proper	=150) Very dissatisfied 17% rty or resident, in
\	How satisfied of PLEASE TICK (* /ery satisfied 9% Have you expense your area, over social behaviou	 ✓) ONE BOX ONL Satisfied 31% Fienced any proble the last 3 years (for a section of a section of	Neither satisfied nor dissatisfied 18% ems or issues with a r for example, persister y)? (n=149)	Dissa Dissa 2: neighbour nt noisy / r	b live? (n atisfied 5% ing proper	=150) Very dissatisfied 17% rty or resident, in
\	How satisfied o PLEASE TICK (* /ery satisfied 9% Have you exper your area, over social behaviou PLEASE TICK (* Yes No	 ✓) ONE BOX ONL Satisfied 31% Fienced any proble the last 3 years (for a section of a section of	Neither satisfied nor dissatisfied 18% ems or issues with a n for example, persister y)? (n=149) Y (please continue to Q (please continue from resolved? (n=91)	Dissa Dissa 2: neighbour nt noisy / r	b live? (n atisfied 5% ing proper	Very dissatisfied 17%

Q8	Please describe what happened, in as much detail as possible, including whether the incident(s) was reported, to who and any action that was taken (remember all responses w kept confidential). PLEASE WRITE IN THE SPACE PROVIDED BELOW	ill be
	83 comments	
	(continue on a separate sheet if nece	ssarv)

Thinking about your area, do you feel any of the following are a problem ... Q9 PLEASE TICK (✓) ONE BOX ONLY FOR EACH STATEMENT Not a Not a A fairly big A very big Don't problem very big problem problem know at all problem People not wanting to move in to the area * 17% 25% 32% 26% (n=110) High turnover of tenancies / people 11% 18% 37% 34% moving in on a short term basis (n=116) People not wanting to stay in the area 12% 18% 37% 33% * (n=109) * Long term empty properties (n=129) 11% 22% 29% 37% 42% * 11% 17% 30% Run down properties (n=132) * 20% 29% 23% 28% Boarded properties (n=131) * Low demand for properties (n=95) 15% 18% 36% 32% Low house prices (below market value) 10% 14% 30% 47% (n=94) 28% 28% 25% 20% * Low rent levels (n=65) Badly managed privately rented homes * 7% 12% 25% 55% (n=123) Poor standard of private rented properties * 7% 17% 27% 50% generally (n=121) Poor housing service continually offered * 9% 12% 25% 54% by private sector landlords / managing agents (n=99) New tenants not being adequately * 9% 8% 28% 54% referenced (n=95) 8% 13% 20% 59% * Absentee landlords (n=96) Poor perception of private landlords 9% * 10% 23% 58% (n=105) Persistent noisy / nuisance neighbours * 17% 26% 18% 39% (n=133) Deliberate damage to a property or vehicle * 14% 34% 17% 34% (vandalism, graffiti, fire) (n=122) Regular incidents of * 12% 25% 21% 42% anti-social behaviour (n=130) Drug related crime * 14% 13% 27% 46% (drug use / drug dealing) (n=119)

(*omitted from % calculations)

Q10	If you have answered 'a fairly big problem' or 'a very big problem' to Q9 please could you provide some further details for example, the specific location(s), the impact this has on the area and local residents, how you think the problem(s) can be addressed. PLEASE WRITE IN THE SPACE PROVIDED BELOW
	88 comments
	(continue on a separate sheet if necessary)

Q11 Do you think that the introduction of selective licensing in this area will improve ... PLEASE TICK (\checkmark) ONE BOX ONLY FOR EACH STATEMENT

	Yes	No	Don't know
People not wanting to move in to the area (n=143)	55%	20%	26%
High turnover of tenancies / people moving in on a short term basis (n=139)	53%	19%	28%
People not wanting to stay in the area (n=137)	57%	22%	21%
Long term empty properties (n=140)	59%	16%	26%
Run down properties (n=138)	66%	17%	17%
Boarded properties (n=141)	60%	18%	22%
Low demand for properties (n=136)	53%	15%	32%
Low house prices (below market value) (n=134)	47%	21%	32%
Low rent levels (n=133)	29%	23%	48%
Badly managed privately rented homes (n=133)	69%	13%	18%
Poor standard of private rented properties generally (n=139)	71%	13%	17%
Poor housing service continually offered by private sector landlords / managing agents (n=140)	63%	13%	24%
New tenants not being adequately referenced (n=141)	65%	13%	22%
Absentee landlords (n=140)	63%	14%	23%
Poor perception of private landlords (n=136)	62%	15%	23%
Persistent noisy / nuisance neighbours (n=139)	63%	18%	19%
Deliberate damage to a property or vehicle (vandalism, graffiti, fire) (n=139)	58%	19%	23%
Regular incidents of anti-social behaviour (n=139)	62%	19%	19%
Drug related crime (drug use / drug dealing) (n=141)	57%	20%	23%

Q12	responsibly in	t landlords renting managing their pro () ONE BOX ONLY	operties? (n=149)	al area,	how many do you think act
AI	ll landlords	Most landlords	Some landlords	No landlo	ords Don't know
	1%	11%	64%	15%	9%
Q13	way that privat		e their properties? (n=1)		ave more control over the
	Yes No Don't know	87% 7% 6%			
Q14	private rented	I think that introdu properties in your ✓) ONE BOX ONLY		vill have	a positive impact on
	Yes No Don't know	79% 11% 10%			
Q15		rom the list below ✓) ONE BOX ONLY	the option that best desc	ribes you	ı. (n=147)
			I am a home owne	r 51%	(please continue from Q20)
Hart			r Trust (for example, Housing Three Rivers, Home Group o Endeavour	r 27%	(please continue from Q20)
	I rent	from a private secto	or landlord / managing agen	t 22%	(please continue to Q16)
	Oth	ner (please specify b	pelow in the space provided)	(please continue from Q20)
			<u>1 comments</u>	8	

PLEASE ONLY ANSWER QUESTION 16 TO 19 IF YOU RENT FROM A PRIVATE SECTOR LANDLORD / MANAGING AGENT

	you describe the rela K (✓) ONE BOX ONL	ationship between you a Y (n=26)	and your landlord	/ managing agent?
Very good	Good	Satisfactory	Poor	Very poor
54%	15%	19%	12%	0%

Q17 Please answer each of the statements below. PLEASE TICK (\checkmark) ONE BOX ONLY ON EACH LINE				
	Yes	No	Don't know / not sure	Not applicable
Do you know how to contact your landlord / managing agent (n=25)	92%	4%	4%	*
Is your landlord / managing agent <u>usually</u> easy to contact (n=24)	88%	13%	0%	*
Were you asked to provide a reference prior to moving into your home (n=23)	43%	52%	4%	*
Do you have a written tenancy agreement with your landlord / managing agent (n=24)	100%	0%	0%	*
At the beginning of your tenancy did your landlord / managing agent make you aware of <u>their</u> responsibilities and legal obligations with regards to managing your tenancy (n=25)	84%	12%	4%	*
At the beginning of your tenancy, were you made aware of <u>your</u> responsibilities and legal obligations, as a tenant, by your landlord / managing agent (n=25)	84%	12%	4%	*
<u>Generally</u> , are you happy with the service your landlord / managing agent provides in relation to undertaking repairs and maintenance on your property (n=25)	76%	24%	0%	*
Are you aware of any procedures your landlord / managing agent follows in relation to dealing with any reports of anti-social behaviour (n=25)	36%	52%	12%	*

(*omitted from % calculations)

If you have any concerns about the condition of your rented property, a Housing Standards Officer from the Council can provide advice with certain issues and problems you are experiencing. Please call Housing Services on 201429 523705 or

email <u>privatesectorhousing@hartlepool.gov.uk</u> to arrange a visit.

Q18 How satisfied or dissatisfied are you with the overall service your landlord / managing agent provides (i.e. the way your property and tenancy is managed)? (n=23) PLEASE TICK (✓) ONE BOX ONLY Neither satisfied

<u> </u>	Very satisfied	Satisfied	nor dissatisfied	Dissatisfied	Very dissatisfied
	30%	52%	9%	9%	0%

Q19 If you have answered 'dissatisfied' or 'very dissatisfied' to Q18, please tell us why and how you think this can be improved (remember all responses will be kept confidential). PLEASE WRITE IN THE SPACE PROVIDED BELOW

4 comments

Q20	Are there any streets in the proposed selective licensing area that you think should be
	removed? Please list these streets and explain the reason(s) for this.
	PLEASE WRITE IN THE SPACE PROVIDED BELOW

72 comments

(continue on a separate sheet if necessary)

Q21 Are there any additional streets which you think may benefit from selective licensing being introduced? Please list these streets and explain the reason(s) for this. PLEASE WRITE IN THE SPACE PROVIDED BELOW

86 comments

Q22	Please select one of the statements below based on your <u>overall</u> assessment of our proposals. (n=146) PLEASE TICK (✓) ONE BOX ONLY	
	I support the introduction of a Selective Licensing scheme in the area proposed	89%
	I do not support the introduction of a Selective Licensing scheme in the area proposed	5%
	Don't know	5%

Q23	Please use the space provided below for any further comments about our proposed Selective Licensing scheme. PLEASE WRITE IN THE SPACE PROVIDED BELOW
	57 comments
	(continue on a separate sheet if necessary)

Q24		ou male or fe SE TICK (✓) (•	,				
		Male	43%	Female	57%			
Q25		a was your age SE TICK (✓) (•		n=149)			
16	-17	18-24	25-34	35-44	45-54	55-64	65-74	75+
0	%	3%	6%	11%	25%	22%	23%	10%

Part 2: Contact Details

Q26	Please provide your contact details below to be entered into the <u>free</u> prize draw (any person information you provide will be held in accordance with the provisions of the Data Protection Act 1998, it will be stored securely and only used for the purposes of the consultation. It will not be disclosed to any third party)						
	1ST PRIZE: £75 High Street Gift Vouchers	2ND PRIZE: £50 High Street Gift Vouchers	3RD PRIZE: £25 High Street Gift Vouchers				
	Name:						
	Address:						
	Postcode:						
	Telephone Number:						
	Email Address:						

How to find out more...

If you would like to know more about the selective licensing proposals, have any questions or need any assistance with completing the questionnaire please call into one of the drop in sessions below where you will be able to speak informally with a member of staff. Alternatively you can contact us direct on m01429 523328 or send us an email to mselectivelicensing@hartlepool.gov.uk.

Mill House Leisure Centre, Raby Road	Wednesday 20th August between 12:30pm - 2:00pm
Central Library, York Road	Monday 28th July between 10:30am - 5:30pm and Thursday 28th August between 10:30am - 5:30pm
Salaam Community Centre, Murray Street	Monday 11th August between 1:30pm - 3:00pm
Middleton Grange Shopping Centre	Friday 15th August between 10:00am - 3:00pm
Hartlepool Supporters Club, Duke Street	Tuesday 2nd September between 6:00pm - 7:30pm

Additional sessions may also be organised throughout the consultation period, please check the Council's website for details.

Remember, each completed questionnaire, returned by the closing date, will be entered into a <u>free</u> prize draw to win High Street Gift Vouchers. If you wish to take part please fill in your contact details above. The winners of the prize draw will be notified soon after the deadline for responses.

The deadline for all responses is **<u>31st August 2014</u>**.

Thank you very much for your time and input Please post your questionnaire back to us in the envelope provided (no stamp required)



What is this consultation about?

Hartlepool Borough Council is considering whether to introduce a new licensing scheme, which would require those renting out properties in the private sector, in certain areas of Hartlepool, to obtain a licence to rent out their property.

There are nine areas across the town that we are proposing should be in the Selective Licensing scheme. Please refer to the maps enclosed, which outline each of the areas under consideration.

It is important we understand any problems in these areas resulting from the way private rented properties are managed and determine whether landlords and managing agents, who could be affected by the proposed designation, feel a Selective Licensing scheme is required. It is also important to establish if the introduction of a scheme is the most appropriate action to take, to assist with reducing or eliminating the problems.

How do I have my say?

We would be very grateful if you could spare some time to complete this questionnaire.

The consultation is area specific however, we realise you may own or manage property in more than one of the proposed areas, therefore, please complete part 1 for **each** area relevant to you plus the **general** questions in parts 2 and 3.

Please return it in the pre-paid envelope provided (no stamp required).

Alternatively the questionnaire can be filled in online using the link below or scan the QR code with a smartphone to go directly to the site.

www.surveymonkey.com/s/hbc-selectivelicensing-landlords14



The deadline for all responses is 28th September 2014.

Everything you tell us in your answers to this questionnaire will be kept **confidential** and **anonymous**. The information you provide will be held securely and will not be passed on to anyone else or disclosed to any other organisations. It will not be used for any purposes other than this consultation. Please rest assured that no-one will be able to identify you or your views in the analysis of this consultation or the final report.

It is important to stress that a decision on whether or not to proceed with the proposal, either in its current or amended form, will not be made until after the consultation has ended and full consideration has been given to (i) any responses which may be received, (ii) the supporting evidence and (iii) any other additional relevant information, which may become available during the consultation period.

If you would like this information in another language or format please ask us.



What is Selective Licensing?

Selective licensing can be used by the Council where it can be proven that an area is suffering significant and persistent problems caused by anti-social behaviour and some or all of the private landlords within the area are failing to take appropriate action to combat the problem and / or the area is, or likely to become, an area of low housing demand.

Anyone operating private rented properties, in the specific areas covered by the scheme, would need to hold a licence, for each property, in order to begin to or continue to operate and a fee would be charged for each licence application.

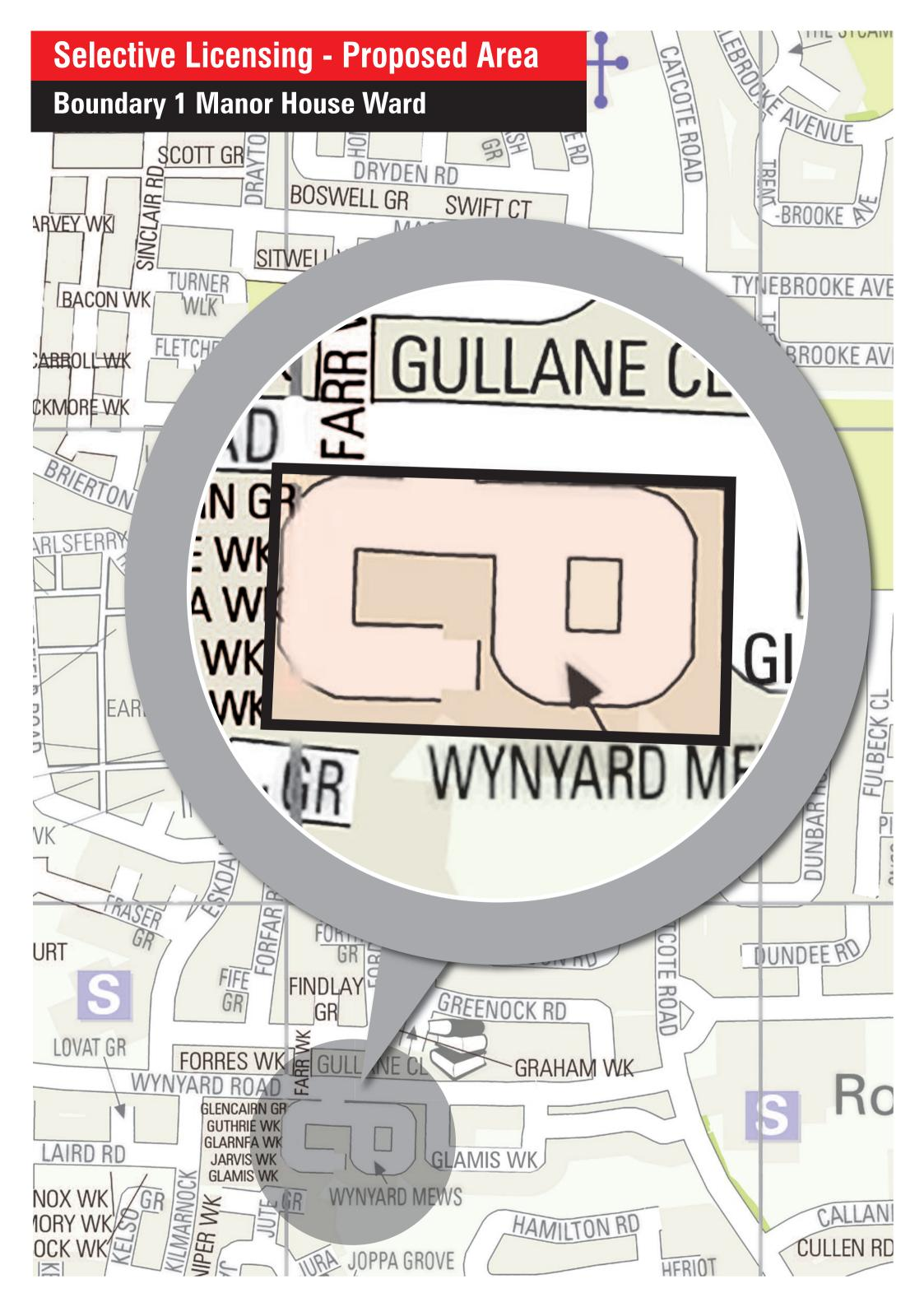
To qualify for a licence, a proposed licence holder must be able to demonstrate that they are acting within the law and are taking all reasonable steps to manage their properties effectively.

Penalties for either renting out a property without a licence, or failing to comply with the licence conditions imposed, can be pursued by the Council. This could result in a substantial fine, upon summary conviction, and in extreme circumstances, the Council can take over the management of the property.

It aims to raise the standards of privately rented properties that fail to meet satisfactory levels of tenancy management, as well as working and supporting landlords with property and tenancy related issues.

Selective licensing can be used alongside other initiatives to help improve the way private rented properties are managed and encourage best practice.

Please visit the Council's website to view the consultation document; the proposed licence conditions and further details about selective licensing: www.hartlepool.gov.uk/selectivelicensing



Part 1: Proposed Boundary 1 (n=34)

PLEASE ONLY ANSWER QUESTIONS BELOW IF YOU OWN OR MANAGE PROPERTY IN BOUNDARY 1

	How long have you owned or managed property in this area? (n=25) PLEASE TICK (✓) ONE BOX ONLY							
Less than a year	1 year but less than 2 years	2 years but less than 5 years	Between 5 and 10 years	More than 10 years				
8%	4%	20%	52%	16%				

Q2 How many properties do you own or manage in this area? (n=25) PLEASE WRITE IN THE BOX BELOW

n=21 (1 property), n=1 (3 properties), n=1 (4 properties), n=1 (7 properties), n=1 (10 properties)

Q3 How satisfied or dissatisfied are you with this area? (n=24) PLEASE TICK (✓) ONE BOX ONLY								
Very satisfied	Satisfied	Neither satisfied nor dissatisfied	Dissatisfied	Very dissatisfied	Don't know			
17%	29%	29%	12.5%	12.5%	0%			

()		Q4 Have you experienced any of the following problems or issues neighbouring property or resident, over the last 3 years in this PLEASE TICK (✓) ALL BOXES THAT APPLY
please continue to Q5 if you have ticked any of the first 5 boxes	4% 17% 0% 22% *	 (1) Reports from your tenant(s) of persistent noisy / nuisance neighbours (2) Incidents of anti-social behaviour (3) Complaints from neighbours about your tenant(s) (4) Criminal activity (5) Other (please state in space provided below) <u>2 comments</u>
please continue to Q7	70%	(6) Not applicable

(*omitted from % calculations)

Q5	Have the problem PLEASE TICK (✓)	s / issues been resolved? (n=9) ONE BOX ONLY
	Yes	67%
	No	33%

Q6	Please describe what happened, in as much detail as possible, including whether the incident(s) was reported, to who and any action that was taken (remember all responses will be kept confidential). PLEASE WRITE IN THE SPACE PROVIDED BELOW
	7 comments
	(continue on a separate sheet if necessary)

Q7 Thinking about this area, do you feel any of th this area		-	ently a pro	blem for y	ou and
PLEASE TICK (✓) ONE BOX ONLY FOR EACH	STATEME	NT			
	Not a problem at all	Not a very big problem	A fairly big problem	A very big problem	Don't know
Finding new tenants for the property you own or manage (n=24)	42%	29%	13%	13%	4%
The property you own or manage remaining empty for long periods between tenancies (n=25)	40%	20%	24%	12%	4%
High turnover of tenants in the property you own or manage (tenants not staying long) (n=25)	40%	20%	24%	12%	4%
Long term empty properties (n=25)	52%	0%	20%	8%	20%
Run-down properties (n=25)	40%	12%	16%	8%	24%
Boarded up properties (n=25)	40%	12%	16%	8%	24%
Low house prices (below market values) (n=25)	32%	12%	8%	28%	20%
Low rent levels (n=25)	28%	32%	8%	8%	24%
Badly managed privately rented properties by other private sector landlords / managing agents (n=25)	28%	24%	12%	8%	28%
New tenants not being adequately referenced by other private sector landlords / managing agents (n=25)	32%	12%	20%	8%	28%
Absentee landlords (n=25)	36%	4%	12%	8%	40%
Poor perception of private landlords (n=25)	28%	8%	24%	12%	28%
Your tenant(s) causing anti-social behaviour (n=25)	56%	8%	8%	4%	24%
Your tenant(s) or property a victim of anti-social behaviour (n=25)	44%	12%	12%	4%	28%
Problems in neighbouring properties affecting your tenant(s) or property (n=25)	44%	4%	8%	12%	32%
Deliberate damage to a property or vehicle (vandalism, graffiti, fire) (n=24)	38%	8%	25%	4%	25%
Drug related crime (drug use / drug dealing) (n=24)	29%	17%	13%	17%	25%

Q8 If you have answered 'a fairly big problem' or 'a very big problem' to Q7 please could you provide some further details for example, the specific location(s), the impact this has on this area and you as a landlord / managing agent, how you think the problem(s) can be addressed. PLEASE WRITE IN THE SPACE PROVIDED BELOW

10 comments

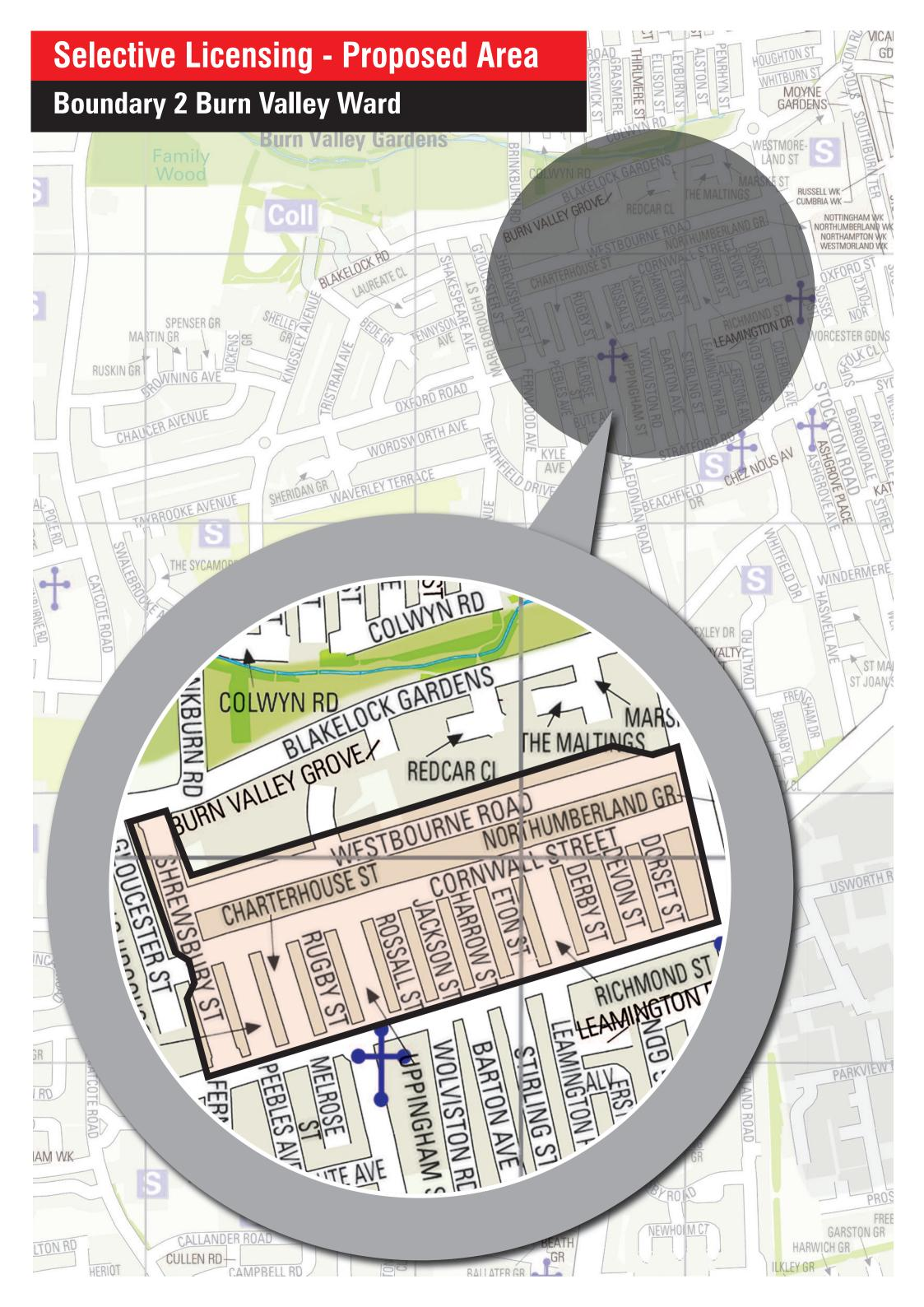
Q9	Do you agree or disagree that this area suffers from problems of low demand for housing (i.e. difficulty finding tenants, empty properties, high turnover of occupancy and comparatively low house prices and rent levels)? (n=25) PLEASE TICK (\checkmark) ONE BOX ONLY						
	Agree	Disag	ree	Don't know			
	32%	44%		24%			
Q10		his area, has the demand for) ONE BOX ONLY	your property over th	e last 2 years (n=25)			
	Increased	Stayed the same	Decreased	Don't know			
	16%	52%	24%	8%			
	think this is the of PLEASE WRITE I	Case. IN THE SPACE PROVIDED BE	ELOW				
	12 comments						
				a separate sheet if necessary			

Q12 Do you think that the introduction of selective licensing in this area will assist in ... PLEASE TICK (\checkmark) ONE BOX ONLY FOR EACH STATEMENT

	Yes	No	Don't know
Improving how privately rented properties are managed by other private sector landlords / managing agents (n=24)	21%	46%	33%
Ensuring all landlords / managing agents address incidents of nuisance / anti-social behaviour involving their tenant(s) (n=24)	25%	46%	29%
Ensuring all landlords / managing agents are operating within the law (n=23)	30%	25%	35%
Encouraging good management practices across the private rented sector (n=24)	25%	46%	29%
Improving the perception of private landlords (n=24)	25%	46%	29%
Offering support and guidance to landlords / managing agents (n=23)	35%	39%	26%
Improving the reputation of this area (n=24)	25%	46%	29%
Increasing demand for housing generally (n=24)	21%	46%	33%
Reducing the turnover of tenancies / people moving in on a short term basis (n=24)	21%	50%	29%
Improving the overall standard of privately rented properties (n=24)	29%	42%	29%

Q13		onsultation information, do you agree or disagree with the proposal to tive Licensing scheme in this area? (n=24) ONE BOX ONLY
	Agree	29%
	Disagree	71%

Q14	Please explain why you agree or disagree with the proposals. PLEASE WRITE IN THE SPACE PROVIDED BELOW
	21 comments
	(continue on a separate sheet if necessary)



Part 1: Proposed Boundary 2 (n=63)

PLEASE ONLY ANSWER QUESTIONS BELOW IF YOU OWN OR MANAGE PROPERTY IN BOUNDARY 2

Q1		have you owned or man CK (✓) ONE BOX ONLY	aged property in this	s area? (n=60)	
	Less than a year	1 year but less than 2 years	2 years but less than 5 years	Between 5 and 10 years	More than 10 years
	12%	2%	15%	50%	22%

PLEASE WRITE IN THE BOX BELOW

n=38 (1 property), n=12 (2 properties), n=2 (3 properties), n=2 (5 properties), n=1 (7 properties), n=1 (8 properties), n=1 (14 properties), n=1 (16 properties)

	ied or dissatis ICK (✓) ONE B	fied are you with thi OX ONLY	s area? (n=60)		
Very satisfied	Satisfied	Neither satisfied nor dissatisfied	Dissatisfied	Very dissatisfied	Don't know
8%	22%	17%	33%	20%	0%

Q4 Have you experienced any of the following problems or issues with your tenant(s) and / or a neighbouring property or resident, over the last 3 years in this area? (n=77) PLEASE TICK (✓) ALL BOXES THAT APPLY

 (1) Reports from your tenant(s) of persistent noisy / nuisance neighbours (2) Incidents of anti-social behaviour (3) Complaints from neighbours about your tenant(s) (4) Criminal activity (5) Other (please state in space provided below) 10 comments 	32% 44% 6% 32% *	please continue to Q5 if you have ticked any of the first 5 boxes
(6) Not applicable	40%	please continue to Q7

(*omitted from % calculations)

Q5	Have the problem PLEASE TICK (\checkmark)	a s / issues been resolved? (n=32) ONE BOX ONLY
	Yes	47%
	No	53%

Q6 Please describe what happened, in as much detail as possible, including whether the incident(s) was reported, to who and any action that was taken (remember all responses will be kept confidential). PLEASE WRITE IN THE SPACE PROVIDED BELOW 29 comments (continue on a separate sheet if necessary)

Γ	Q7	Thinking about this area, do you feel any of the following are currently a problem for you and
		this area
		PLEASE TICK (🗸) ONE BOX ONLY FOR EACH STATEMENT

	Not a problem at all	Not a very big problem	A fairly big problem	A very big problem	Don't know
Finding new tenants for the property you own or manage (n=52)	21%	19%	22%	31%	7%
The property you own or manage remaining empty for long periods between tenancies (n=58)	21%	19%	31%	26%	3%
High turnover of tenants in the property you own or manage (tenants not staying long) (n=58)	28%	22%	26%	21%	3%
Long term empty properties (n=58)	28%	17%	19%	29%	7%
Run-down properties (n=55)	22%	27%	16%	22%	13%
Boarded up properties (n=58)	24%	22%	17%	24%	12%
Low house prices (below market values) (n=58)	9%	16%	33%	41%	2%
Low rent levels (n=57)	16%	27%	35%	19%	5%
Badly managed privately rented properties by other private sector landlords / managing agents (n=57)	9%	21%	21%	21%	28%
New tenants not being adequately referenced by other private sector landlords / managing agents (n=57)	7%	26%	12%	25%	30%
Absentee landlords (n=56)	11%	30%	7%	18%	34%
Poor perception of private landlords (n=55)	13%	26%	22%	22%	18%
Your tenant(s) causing anti-social behaviour (n=57)	74%	11%	7%	0%	9%
Your tenant(s) or property a victim of anti-social behaviour (n=58)	45%	14%	19%	14%	9%
Problems in neighbouring properties affecting your tenant(s) or property (n=58)	33%	17%	19%	21%	10%
Deliberate damage to a property or vehicle (vandalism, graffiti, fire) (n=57)	40%	21%	9%	11%	19%
Drug related crime (drug use / drug dealing) (n=56)	21%	16%	20%	23%	20%

Q8 If you have answered 'a fairly big problem' or 'a very big problem' to Q7 please could you provide some further details for example, the specific location(s), the impact this has on this area and you as a landlord / managing agent, how you think the problem(s) can be addressed. PLEASE WRITE IN THE SPACE PROVIDED BELOW

41 comments

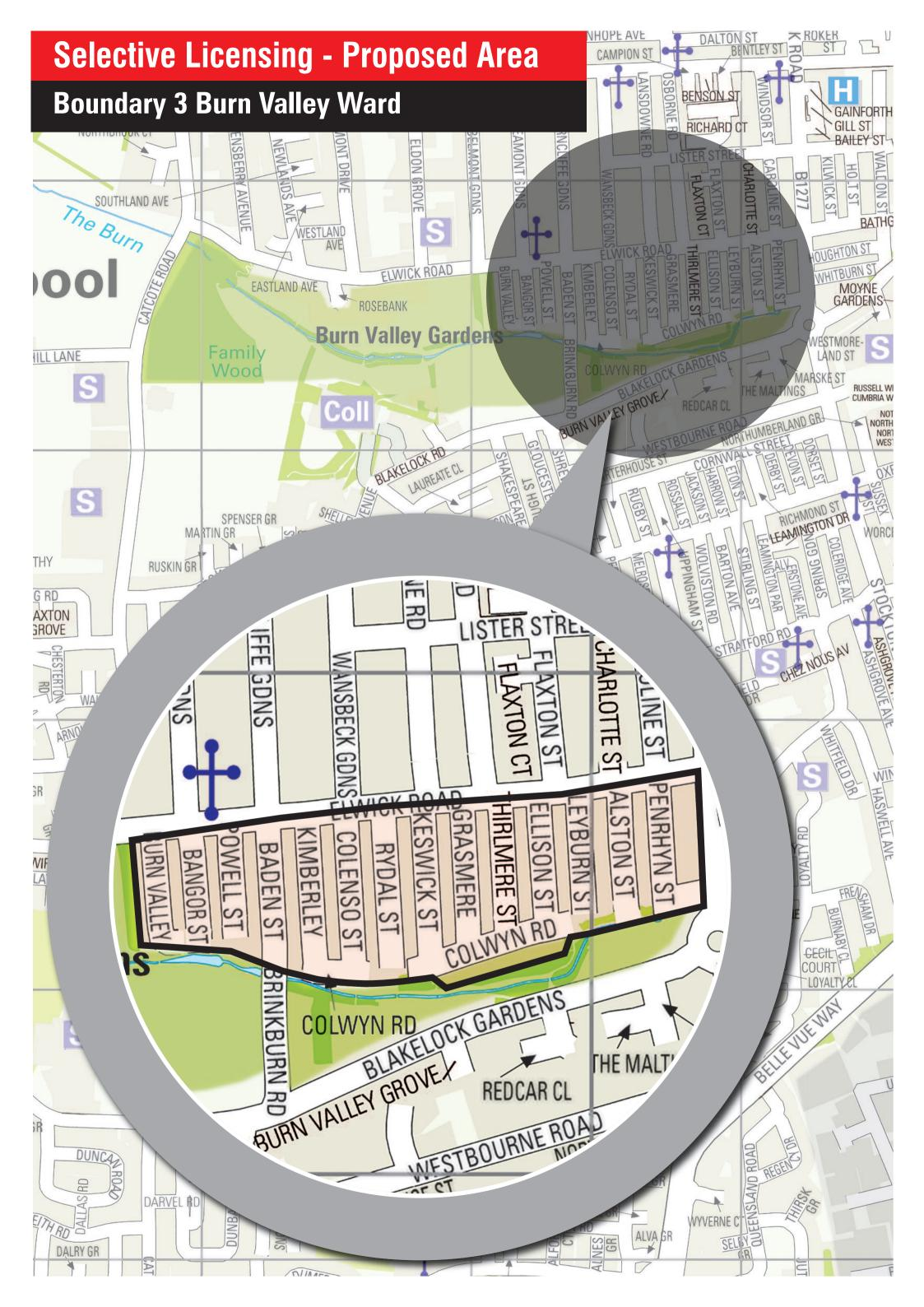
	Do you agree or disagree that this area suffers from problems of low demand for housing (i.e. difficulty finding tenants, empty properties, high turnover of occupancy and comparatively low house prices and rent levels)? (n=60) PLEASE TICK (\checkmark) ONE BOX ONLY				
	Agree	Disag	ree	Don't know	
	68%	15%		17%	
Q10		h is area, has the demand for) ONE BOX ONLY	your property over the	e last 2 years (n=60)	
	Increased	Stayed the same	Decreased	Don't know	
	3%	45%	38%	13%	
Q11	think this is the c	esponse to Q10, please use case. N THE SPACE PROVIDED BI		low to explain why you	
	41 comments				
			(continue on a	separate sheet if necessary)	

Q12 Do you think that the introduction of selective licensing in this area will assist in ... PLEASE TICK (\checkmark) ONE BOX ONLY FOR EACH STATEMENT

	Yes	No	Don't know
Improving how privately rented properties are managed by other private sector landlords / managing agents (n=58)	19%	57%	22%
Ensuring all landlords / managing agents address incidents of nuisance / anti-social behaviour involving their tenant(s) (n=59)	24%	53%	24%
Ensuring all landlords / managing agents are operating within the law (n=58)	41%	43%	16%
Encouraging good management practices across the private rented sector (n=57)	35%	53%	12%
Improving the perception of private landlords (n=58)	22%	57%	21%
Offering support and guidance to landlords / managing agents (n=56)	34%	48%	18%
Improving the reputation of this area (n=59)	25%	49%	25%
Increasing demand for housing generally (n=59)	24%	56%	20%
Reducing the turnover of tenancies / people moving in on a short term basis (n=59)	25%	53%	22%
Improving the overall standard of privately rented properties (n=58)	28%	52%	21%

Q13	0	onsultation information, do you agree or disagree with the proposal to tive Licensing scheme in this area? (n=56) ONE BOX ONLY	
	Agree	32%	
	Disagree	68%	

Q14	Please explain why you agree or disagree with the proposals. PLEASE WRITE IN THE SPACE PROVIDED BELOW
	53 comments
	(continue on a separate sheet if necessary)



Part 1: Proposed Boundary 3 (n=51)

PLEASE ONLY ANSWER QUESTIONS BELOW IF YOU OWN OR MANAGE PROPERTY IN BOUNDARY 3

Q1	•	have you owned or man ICK (✓) ONE BOX ONLY	aged property in thi	s area? (n=51)	
	Less than a year	1 year but less than 2 years	2 years but less than 5 years	Between 5 and 10 years	More than 10 years
	4%	8%	19%	50%	19%

Q2 How many properties do you own or manage in this area? (n=50) PLEASE WRITE IN THE BOX BELOW

n=34 (1 property), n=7 (2 properties), n=6 (3 properties), n=1 (4 properties), n=1 (7 properties), n=1 (11 properties)

	How satisfied or dissatisfied are you with this area? (n=50) PLEASE TICK (\checkmark) ONE BOX ONLY						
Very satisfied	Satisfied	Neither satisfied nor dissatisfied	Dissatisfied	Very dissatisfied	Don't know		
14%	46%	28%	10%	2%	0%		

Q4 Have you experienced any of the following problems or issues with your tenant(s) and / or a neighbouring property or resident, over the last 3 years in this area? (n=39) PLEASE TICK (✓) ALL BOXES THAT APPLY

 (1) Reports from your tenant(s) of persistent noisy / nuisance neighbours (2) Incidents of anti-social behaviour (3) Complaints from neighbours about your tenant(s) (4) Criminal activity (5) Other (please state in space provided below) 2 comments 	18% 18% 23% 21% *	please continue to Q5 if you have ticked any of the first 5 boxes
(6) Not applicable	62%	please continue to Q7

(*omitted from % calculations)

Q5	Have the problems / issues been resolved? (n=17) PLEASE TICK (✓) ONE BOX ONLY			
	Yes	88%		
	No	12%		

Q6	Please describe what happened, in as much detail as possible, including whether the incident(s) was reported, to who and any action that was taken (remember all responses will be kept confidential). PLEASE WRITE IN THE SPACE PROVIDED BELOW
	<u>16 comments</u>
	(continue on a separate sheet if necessary)

(Q 7	Thinking about this area, do you feel any of the following are currently a problem for you and
		this area
		PLEASE TICK (🗸) ONE BOX ONLY FOR EACH STATEMENT

	Not a problem at all	Not a very big problem	A fairly big problem	A very big problem	Don't know
Finding new tenants for the property you own or manage (n=48)	35%	27%	19%	4%	15%
The property you own or manage remaining empty for long periods between tenancies (n=48)	35%	31%	23%	4%	6%
High turnover of tenants in the property you own or manage (tenants not staying long) (n=49)	45%	33%	10%	2%	10%
Long term empty properties (n=48)	50%	23%	6%	4%	17%
Run-down properties (n=47)	40%	32%	13%	4%	11%
Boarded up properties (n=47)	49%	23%	11%	4%	13%
Low house prices (below market values) (n=47)	17%	43%	19%	13%	9%
Low rent levels (n=47)	28%	38%	21%	2%	11%
Badly managed privately rented properties by other private sector landlords / managing agents (n=47)	21%	28%	15%	9%	28%
New tenants not being adequately referenced by other private sector landlords / managing agents (n=47)	17%	28%	17%	4%	34%
Absentee landlords (n=47)	23%	21%	17%	6%	32%
Poor perception of private landlords (n=46)	35%	20%	17%	9%	20%
Your tenant(s) causing anti-social behaviour (n=47)	77%	15%	2%	2%	2%
Your tenant(s) or property a victim of anti-social behaviour (n=47)	60%	23%	2%	2%	13%
Problems in neighbouring properties affecting your tenant(s) or property (n=47)	49%	26%	4%	6%	15%
Deliberate damage to a property or vehicle (vandalism, graffiti, fire) (n=47)	53%	21%	9%	4%	13%
Drug related crime (drug use / drug dealing) (n=47)	40%	23%	11%	6%	19%

Q8 If you have answered 'a fairly big problem' or 'a very big problem' to Q7 please could you provide some further details for example, the specific location(s), the impact this has on this area and you as a landlord / managing agent, how you think the problem(s) can be addressed. PLEASE WRITE IN THE SPACE PROVIDED BELOW

21 comments

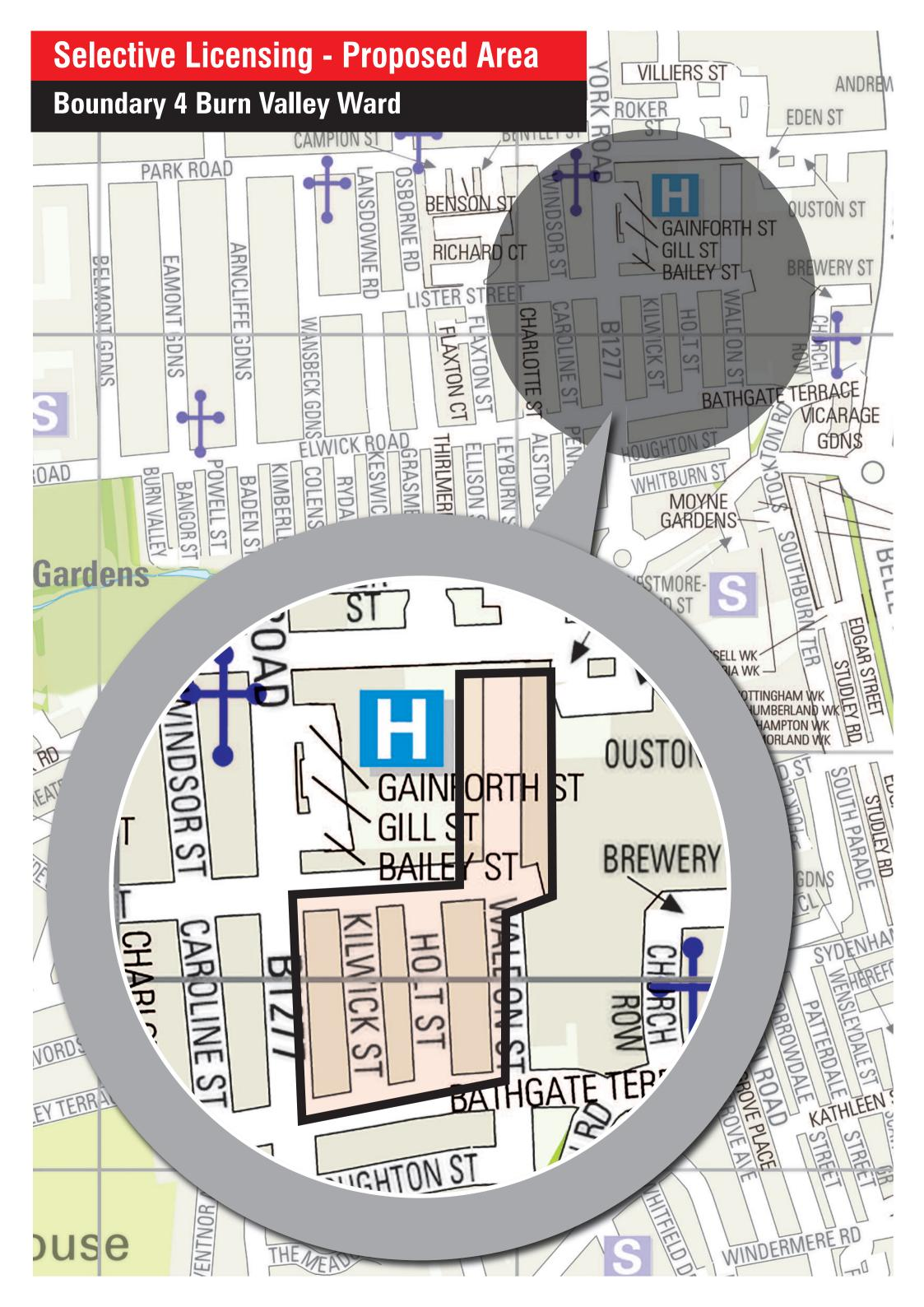
Q9	Do you agree or disagree that this area suffers from problems of low demand for housing (i.e. difficulty finding tenants, empty properties, high turnover of occupancy and comparatively low house prices and rent levels)? (n=50) PLEASE TICK (\checkmark) ONE BOX ONLY						
	Agree	Disag	ree	Don't know			
	30%	48%		22%			
Q10	Thinking about this area, has the demand for your property over the last 2 years (n=48) PLEASE TICK (\checkmark) ONE BOX ONLY						
	Increased	Stayed the same	Decreased	Don't know			
	10%	52%	17%	21%			
	PLEASE WRITE IN THE SPACE PROVIDED BELOW 35 comments						
	<u></u>						
				a separate sheet if necessary			

Q12 Do you think that the introduction of selective licensing in this area will assist in ... PLEASE TICK (\checkmark) ONE BOX ONLY FOR EACH STATEMENT

	Yes	No	Don't know
Improving how privately rented properties are managed by other private sector landlords / managing agents (n=49)	22%	57%	20%
Ensuring all landlords / managing agents address incidents of nuisance / anti-social behaviour involving their tenant(s) (n=50)	24%	54%	22%
Ensuring all landlords / managing agents are operating within the law (n=48)	31%	48%	21%
Encouraging good management practices across the private rented sector (n=49)	27%	55%	18%
Improving the perception of private landlords (n=49)	22%	57%	20%
Offering support and guidance to landlords / managing agents (n=48)	23%	56%	21%
Improving the reputation of this area (n=49)	18%	57%	25%
Increasing demand for housing generally (n=49)	16%	59%	25%
Reducing the turnover of tenancies / people moving in on a short term basis (n=48)	21%	56%	23%
Improving the overall standard of privately rented properties (n=49)	29%	55%	16%

Q13	Having read the consultation information, do you agree or disagree with the proposal to introduce a Selective Licensing scheme in this area? (n=47) PLEASE TICK (\checkmark) ONE BOX ONLY				
	Agree	26%			
	Disagree	75%			

Q14	Please explain why you agree or disagree with the proposals. PLEASE WRITE IN THE SPACE PROVIDED BELOW
	37 comments
	(continue on a separate sheet if necessary)



Part 1: Proposed Boundary 4 (n=17)

PLEASE ONLY ANSWER QUESTIONS BELOW IF YOU OWN OR MANAGE PROPERTY IN BOUNDARY 4

	How long have you owned or managed property in this area? (n=16) PLEASE TICK (✓) ONE BOX ONLY					
Less than a year	1 year but less than 2 years	2 years but less than 5 years	Between 5 and 10 years	More than 10 years		
0%	6%	31%	31%	31%		

Q2 How many properties do you own or manage in this area? (n=16) PLEASE WRITE IN THE BOX BELOW

n=12 (1 property), n=1 (2 properties), n=2 (3 properties), n=1 (7 properties)

Q3 How satisfied or dissatisfied are you with this area? (n=16) PLEASE TICK (✓) ONE BOX ONLY							
Very satisfied	Satisfied	Neither satisfied nor dissatisfied	Dissatisfied	Very dissatisfied	Don't know		
25%	38%	13%	13%	13%	0%		

Q4 Have you experienced any of the following problems or issues with your tenant(s) and / or a neighbouring property or resident, over the last 3 years in this area? (n=12) PLEASE TICK (✓) ALL BOXES THAT APPLY

 (1) Reports from your tenant(s) of persistent noisy / nuisance neighbours (2) Incidents of anti-social behaviour (3) Complaints from neighbours about your tenant(s) (4) Criminal activity (5) Other (please state in space provided below) <u>1 comment</u> 	25% 8% 8% 17% *	please continue to Q5 if you have ticked any of the first 5 boxes
(6) Not applicable	67%	please continue to Q7

(*omitted from % calculations)

Q5	Have the problem PLEASE TICK (\checkmark)	ons / issues been resolved? (n=3) ONE BOX ONLY
	Yes	67%
	No	33%

Q6	Q6 Please describe what happened, in as much detail as possible, including whether the incident(s) was reported, to who and any action that was taken (remember all responses will be kept confidential). PLEASE WRITE IN THE SPACE PROVIDED BELOW		
	3 comments		
	(continue on a separate sheet if necessary)		

Q7 Thinking about this area, do you feel any of th this area PLEASE TICK (✓) ONE BOX ONLY FOR EACH		-	ently a pro	blem for y	ou and
	Not a problem at all	Not a very big problem	A fairly big problem	A very big problem	Don't know
Finding new tenants for the property you own or manage (n=6)	53%	40%	0%	7%	0%
The property you own or manage remaining empty for long periods between tenancies (n=15)	53%	47%	0%	0%	0%
High turnover of tenants in the property you own or manage (tenants not staying long) (n=14)	50%	36%	14%	0%	0%
Long term empty properties (n=15)	53%	33%	7%	0%	7%
Run-down properties (n=14)	50%	36%	7%	0%	7%
Boarded up properties (n=15)	60%	33%	0%	0%	7%
Low house prices (below market values) (n=14)	21%	36%	14%	14%	14%
Low rent levels (n=15)	40%	47%	7%	0%	7%
Badly managed privately rented properties by other private sector landlords / managing agents (n=14)	29%	50%	7%	0%	14%
New tenants not being adequately referenced by other private sector landlords / managing agents (n=15)	40%	27%	13%	0%	20%
Absentee landlords (n=14)	29%	29%	14%	0%	29%
Poor perception of private landlords (n=15)	40%	20%	20%	0%	20%
Your tenant(s) causing anti-social behaviour (n=14)	64%	29%	0%	7%	0%
Your tenant(s) or property a victim of anti-social behaviour (n=15)	53%	40%	0%	0%	7%
Problems in neighbouring properties affecting your tenant(s) or property (n=14)	50%	29%	0%	7%	14%
Deliberate damage to a property or vehicle (vandalism, graffiti, fire) (n=15)	53%	27%	7%	0%	13%
Drug related crime (drug use / drug dealing) (n=14)	36%	36%	0	7%	21%

Q8 If you have answered 'a fairly big problem' or 'a very big problem' to Q7 please could you provide some further details for example, the specific location(s), the impact this has on this area and you as a landlord / managing agent, how you think the problem(s) can be addressed. PLEASE WRITE IN THE SPACE PROVIDED BELOW

5 comments

Q9	Do you agree or disagree that this area suffers from problems of low demand for housing (i.e. difficulty finding tenants, empty properties, high turnover of occupancy and comparatively low house prices and rent levels)? (n=15) PLEASE TICK (✓) ONE BOX ONLY				
	Agree	Disagree		Don't know	
	20%	67%		13%	
Q10 Thinking about this area, has the demand for your property over the last 2 years (n PLEASE TICK (✓) ONE BOX ONLY				e last 2 years (n=15)	
	Increased	Stayed the same	Decreased	Don't know	
	20%	67%	7%	7%	
Q11	think this is the o	esponse to Q10, please use case. IN THE SPACE PROVIDED BI		low to explain why you	
	9 comments				
	(continue on a separate sheet if necess				

Q12 Do you think that the introduction of selective licensing in this area will assist in ... PLEASE TICK (✓) ONE BOX ONLY FOR EACH STATEMENT

	Yes	No	Don't know
Improving how privately rented properties are managed by other private sector landlords / managing agents (n=14)	7%	64%	29%
Ensuring all landlords / managing agents address incidents of nuisance / anti-social behaviour involving their tenant(s) (n=14)	21%	64%	14%
Ensuring all landlords / managing agents are operating within the law (n=14)	29%	57%	14%
Encouraging good management practices across the private rented sector (n=14)	21%	57%	21%
Improving the perception of private landlords (n=14)	21%	64%	14%
Offering support and guidance to landlords / managing agents (n=14)	14%	57%	29%
Improving the reputation of this area (n=14)	21%	64%	14%
Increasing demand for housing generally (n=14)	14%	64%	21%
Reducing the turnover of tenancies / people moving in on a short term basis (n=14)	14%	64%	21%
Improving the overall standard of privately rented properties (n=14)	21%	64%	14%

Q13 Having read the consultation information, do you agree or disagree with the proposal to introduce a Selective Licensing scheme in this area? (n=14) PLEASE TICK (✓) ONE BOX ONLY Agree 14% Disagree 86%

Q14	Please explain why you agree or disagree with the proposals. PLEASE WRITE IN THE SPACE PROVIDED BELOW
	10 comments
	(continue on a separate sheet if necessary)