

Part 1: Proposed Boundary 5 (n=26)

PLEASE ONLY ANSWER QUESTIONS BELOW IF YOU OWN OR MANAGE PROPERTY IN BOUNDARY 5

	How long have you owned or managed property in this area? (n=25) PLEASE TICK (✓) ONE BOX ONLY					
Less than a year	1 year but less than 2 years	2 years but less than 5 years	Between 5 and 10 years	More than 10 years		
16%	8%	8%	44%	24%		

Q2 How many properties do you own or manage in this area? (n=25) PLEASE WRITE IN THE BOX BELOW

n=17 (1 property), n=7 (2 properties), n=1 (12 properties)

Q3 How satisfied or dissatisfied are you with this area? (n=25) PLEASE TICK (✓) ONE BOX ONLY							
Very satisfied	Satisfied	Neither satisfied nor dissatisfied	Dissatisfied	Very dissatisfied	Don't know		
8%	12%	36%	32%	12%	0%		

	-	Q4 Have you experienced any of the following problems or issues neighbouring property or resident, over the last 3 years in this PLEASE TICK (✓) ALL BOXES THAT APPLY
please continue to Q5 if you have ticked any of the first 5 boxes	38% 44% 19% 50%	 (1) Reports from your tenant(s) of persistent noisy / nuisance neighbours (2) Incidents of anti-social behaviour (3) Complaints from neighbours about your tenant(s) (4) Criminal activity (5) Other (please state in space provided below) <u>2 comments</u>
please continue to Q7	31%	(6) Not applicable

(*omitted from % calculations)

Q5 Have the problems / issues been resolved? (n=45) PLEASE TICK (✓) ONE BOX ONLY						
	Yes	69%				
	No	31%				

Q6	Please describe what happened, in as much detail as possible, including whether the incident(s) was reported, to who and any action that was taken (remember all responses will be kept confidential). PLEASE WRITE IN THE SPACE PROVIDED BELOW
	12 comments
	(continue on a separate sheet if necessary)

Q7 Thinking about this area, do you feel any of the following are currently a problem for you and this area PLEASE TICK (✓) ONE BOX ONLY FOR EACH STATEMENT							
	Not a problem at all	Not a very big problem	A fairly big problem	A very big problem	Don't know		
Finding new tenants for the property you own or manage (n=25)	24%	16%	40%	20%	0%		
The property you own or manage remaining empty for long periods between tenancies (n=25)	20%	32%	24%	24%	0%		
High turnover of tenants in the property you own or manage (tenants not staying long) (n=24)	38%	21%	25%	17%	0%		
Long term empty properties (n=25)	24%	20%	24%	20%	12%		
Run-down properties (n=25)	28%	8%	40%	20%	4%		
Boarded up properties (n=24)	17%	21%	33%	21%	8%		
Low house prices (below market values) (n=24)	17%	8%	42%	33%	0%		
Low rent levels (n=25)	20%	32%	24%	16%	8%		
Badly managed privately rented properties by other private sector landlords / managing agents (n=24)	8%	21%	33%	8%	29%		
New tenants not being adequately referenced by other private sector landlords / managing agents (n=24)	8%	17%	38%	4%	33%		
Absentee landlords (n=23)	9%	17%	26%	4%	44%		
Poor perception of private landlords (n=24)	21%	17%	21%	13%	29%		
Your tenant(s) causing anti-social behaviour (n=25)	56%	20%	12%	4%	8%		
Your tenant(s) or property a victim of anti-social behaviour (n=25)	32%	36%	8%	12%	12%		
Problems in neighbouring properties affecting your tenant(s) or property (n=25)	20%	20%	28%	8%	24%		
Deliberate damage to a property or vehicle (vandalism, graffiti, fire) (n=25)	36%	28%	12%	8%	16%		
Drug related crime (drug use / drug dealing) (n=22)	18%	32%	9%	23%	18%		

Q8 If you have answered 'a fairly big problem' or 'a very big problem' to Q7 please could you provide some further details for example, the specific location(s), the impact this has on this area and you as a landlord / managing agent, how you think the problem(s) can be addressed. PLEASE WRITE IN THE SPACE PROVIDED BELOW

14 comments

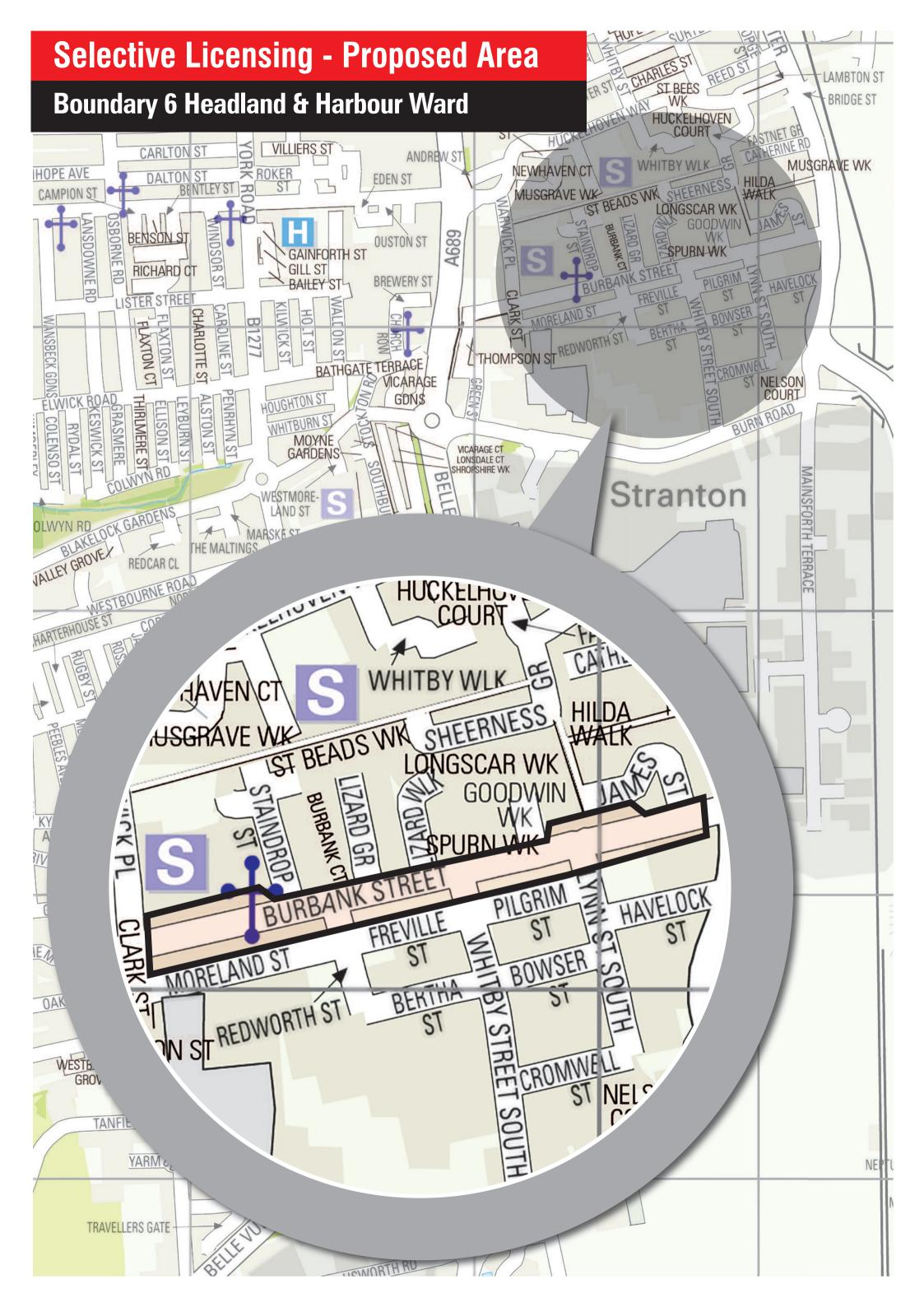
Q9	Do you agree or disagree that this area suffers from problems of low demand for housing (i.e. difficulty finding tenants, empty properties, high turnover of occupancy and comparatively low house prices and rent levels)? (n=24) PLEASE TICK (\checkmark) ONE BOX ONLY						
Q10	Agree	Disagi	ree	Don't know			
	63%	25%		13%			
	Thinking about this area, has the demand for your property over the last 2 years (n=24) PLEASE TICK (\checkmark) ONE BOX ONLY						
	Increased	Stayed the same	Decreased	Don't know			
	13%	50%	29%	8%			
	think this is the case. PLEASE WRITE IN THE SPACE PROVIDED BELOW 12 comments						

Q12 Do you think that the introduction of selective licensing in this area will assist in ... PLEASE TICK (\checkmark) ONE BOX ONLY FOR EACH STATEMENT

	Yes	No	Don't know
Improving how privately rented properties are managed by other private sector landlords / managing agents (n=24)	42%	42%	17%
Ensuring all landlords / managing agents address incidents of nuisance / anti-social behaviour involving their tenant(s) (n=24)	42%	38%	21%
Ensuring all landlords / managing agents are operating within the law (n=23)	48%	39%	13%
Encouraging good management practices across the private rented sector (n=23)	52%	35%	13%
Improving the perception of private landlords (n=23)	39%	44%	17%
Offering support and guidance to landlords / managing agents (n=23)	35%	44%	22%
Improving the reputation of this area (n=23)	48%	39%	13%
Increasing demand for housing generally (n=23)	30%	48%	22%
Reducing the turnover of tenancies / people moving in on a short term basis (n=23)	26%	52%	22%
Improving the overall standard of privately rented properties (n=22)	50%	41%	9%

Q13 Having read the consultation information, do you agree or disagree with the proposal t introduce a Selective Licensing scheme in this area? (n=23) PLEASE TICK (✓) ONE BOX ONLY					
	Agree	39%			
	Disagree	61%			

Q14	Please explain why you agree or disagree with the proposals. PLEASE WRITE IN THE SPACE PROVIDED BELOW
	<u>19 comments</u>
	(continue on a separate sheet if necessary)



Part 1: Proposed Boundary 6 (n=12)

PLEASE ONLY ANSWER QUESTIONS BELOW IF YOU OWN OR MANAGE PROPERTY IN BOUNDARY 6

	How long have you owned or managed property in this area? (n=10) PLEASE TICK (✓) ONE BOX ONLY					
Less than a year	1 year but less than 2 years	2 years but less than 5 years	Between 5 and 10 years	More than 10 years		
Ó%	20%	10%	40%	30%		

Q2 How many properties do you own or manage in this area? (n=10) PLEASE WRITE IN THE BOX BELOW

n=8 (1 property), n=2 (2 properties)

Q3 How satisfied or dissatisfied are you with this area? (n=10) PLEASE TICK (✓) ONE BOX ONLY							
Very satisfied	Satisfied	Neither satisfied nor dissatisfied	Dissatisfied	Very dissatisfied	Don't know		
20%	10%	20%	10%	30%	10%		

Q4 Have you experienced any of the following problems or issues with your tenant(s) and / or a neighbouring property or resident, over the last 3 years in this area? (n=8) PLEASE TICK (✓) ALL BOXES THAT APPLY

((1) Reports from your tenant(s) of persistent noisy / nuisance neighbours (2) Incidents of anti-social behaviour (3) Complaints from neighbours about your tenant(s) (4) Criminal activity (5) Other (please state in space provided below) <u>0 comments</u> 	38% 13%	please continue to Q5 if you have ticked any of the first 5 boxes
	(6) Not applicable	50%	please continue to Q7

(*omitted from % calculations)

Q5	Have the problem PLEASE TICK (\checkmark)	s / issues been resolved? (n=5) ONE BOX ONLY
	Yes No	40% 60%

Q6	Please describe what happened, in as much detail as possible, including whether the incident(s) was reported, to who and any action that was taken (remember all responses will be kept confidential). PLEASE WRITE IN THE SPACE PROVIDED BELOW
	<u>4 comments</u>
	(continue on a separate sheet if necessary)

Q7 Thinking about this area, do you feel any of th this area PLEASE TICK (✓) ONE BOX ONLY FOR EACH		-	ently a pro	blem for y	ou and
	Not a problem at all	Not a very big problem	A fairly big problem	A very big problem	Don't know
Finding new tenants for the property you own or manage (n=10)	20%	20%	30%	30%	0%
The property you own or manage remaining empty for long periods between tenancies (n=10)	20%	30%	30%	20%	0%
High turnover of tenants in the property you own or manage (tenants not staying long) (n=9)	44%	33%	0%	11%	11%
Long term empty properties (n=10)	30%	10%	20%	30%	10%
Run-down properties (n=10)	30%	10%	20%	30%	10%
Boarded up properties (n=10)	20%	30%	10%	30%	10%
Low house prices (below market values) (n=10)	10%	30%	10%	40%	10%
Low rent levels (n=10)	10%	30%	30%	20%	10%
Badly managed privately rented properties by other private sector landlords / managing agents (n=10)	10%	20%	20%	20%	30%
New tenants not being adequately referenced by other private sector landlords / managing agents (n=10)	20%	10%	10%	20%	40%
Absentee landlords (n=10)	10%	20%	20%	20%	30%
Poor perception of private landlords (n=10)	20%	10%	30%	20%	20%
Your tenant(s) causing anti-social behaviour (n=10)	50%	10%	10%	20%	10%
Your tenant(s) or property a victim of anti-social behaviour (n=10)	20%	20%	10%	30%	20%
Problems in neighbouring properties affecting your tenant(s) or property (n=10)	10%	20%	10%	40%	20%
Deliberate damage to a property or vehicle (vandalism, graffiti, fire) (n=10)	10%	30%	10%	20%	30%
Drug related crime (drug use / drug dealing) (n=10)	10%	20%	10%	30%	30%

Q8 If you have answered 'a fairly big problem' or 'a very big problem' to Q7 please could you provide some further details for example, the specific location(s), the impact this has on this area and you as a landlord / managing agent, how you think the problem(s) can be addressed. PLEASE WRITE IN THE SPACE PROVIDED BELOW

5 comments

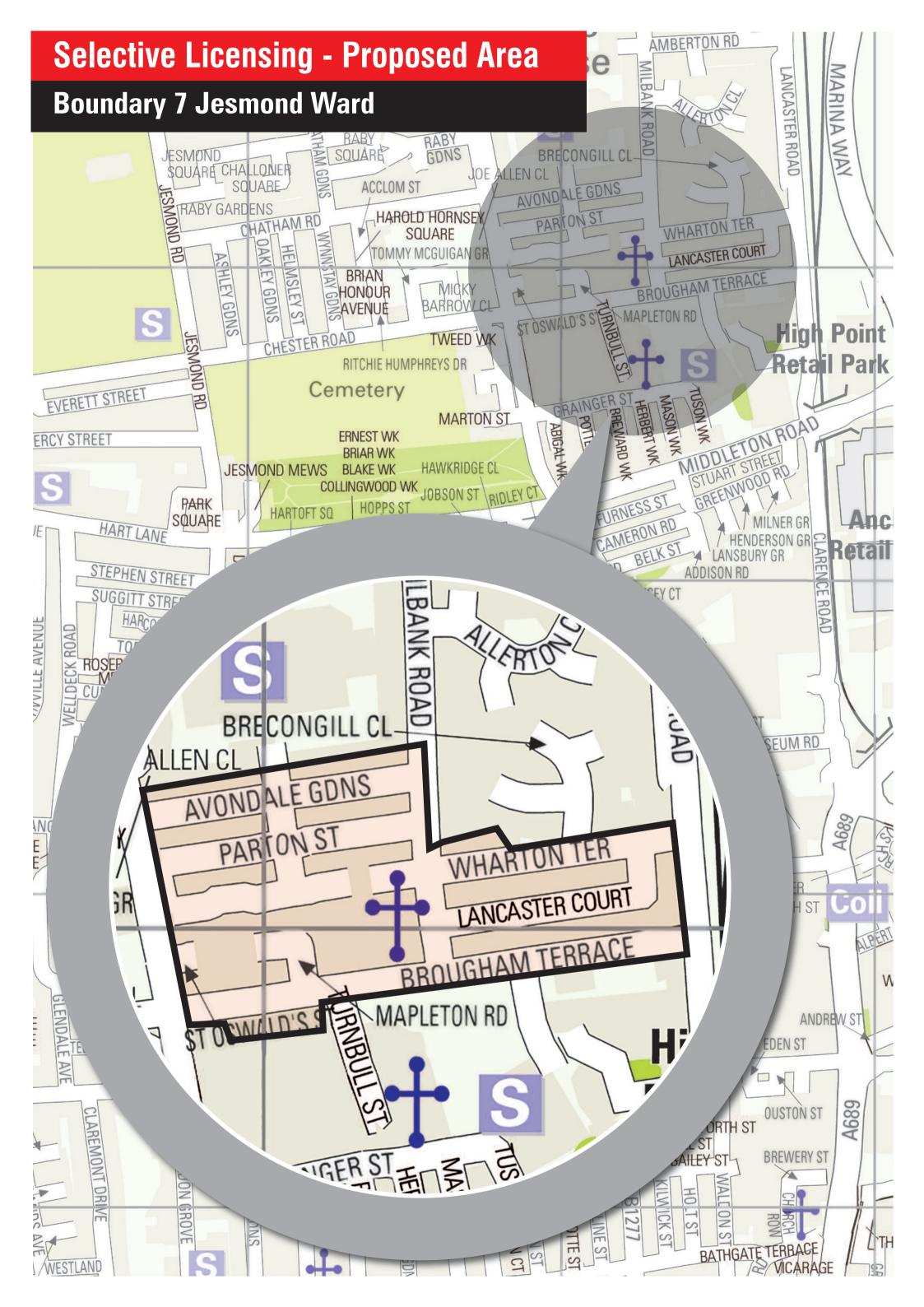
Q9	Do you agree or disagree that this area suffers from problems of low demand for housing (i.e. difficulty finding tenants, empty properties, high turnover of occupancy and comparatively low house prices and rent levels)? (n=10) PLEASE TICK (\checkmark) ONE BOX ONLY					
	Agree	Disag	ree	Don't know		
	40%	40%		20%		
Q10	Thinking about this area, has the demand for your property over the last 2 years (n=10) PLEASE TICK (\checkmark) ONE BOX ONLY					
	Increased	Stayed the same	Decreased	Don't know		
	10%	40%	30%	20%		
	think this is the case. PLEASE WRITE IN THE SPACE PROVIDED BELOW					
	<u>6 comments</u>					

Q12 Do you think that the introduction of selective licensing in this area will assist in ... PLEASE TICK (\checkmark) ONE BOX ONLY FOR EACH STATEMENT

	Yes	No	Don't know
Improving how privately rented properties are managed by other private sector landlords / managing agents (n=10)	40%	50%	10%
Ensuring all landlords / managing agents address incidents of nuisance / anti-social behaviour involving their tenant(s) (n=10)	30%	60%	10%
Ensuring all landlords / managing agents are operating within the law (n=10)	30%	50%	20%
Encouraging good management practices across the private rented sector (n=10)	30%	50%	20%
Improving the perception of private landlords (n=10)	40%	50%	10%
Offering support and guidance to landlords / managing agents (n=10)	30%	60%	10%
Improving the reputation of this area (n=10)	30%	50%	20%
Increasing demand for housing generally (n=10)	30%	50%	20%
Reducing the turnover of tenancies / people moving in on a short term basis (n=10)	40%	50%	10%
Improving the overall standard of privately rented properties (n=10)	40%	50%	10%

Q13	Q13 Having read the consultation information, do you agree or disagree with the proposal to introduce a Selective Licensing scheme in this area? (n=9) PLEASE TICK (✓) ONE BOX ONLY			
	Agree	33%		
	Disagree	67%		

Q14	Please explain why you agree or disagree with the proposals. PLEASE WRITE IN THE SPACE PROVIDED BELOW
	5 comments
	(continue on a separate sheet if necessary)



Part 1: Proposed Boundary 7 (n=20)

PLEASE ONLY ANSWER QUESTIONS BELOW IF YOU OWN OR MANAGE PROPERTY IN BOUNDARY 7

Q1 How long have you owned or managed property in this area? (n=18) PLEASE TICK (✓) ONE BOX ONLY					
Less than a year	1 year but less than 2 years	2 years but less than 5 years	Between 5 and 10 years	More than 10 years	
6%	11%	11%	50%	22%	

Q2 How many properties do you own or manage in this area? (n=19) PLEASE WRITE IN THE BOX BELOW

n=14 (1 property), n=2 (2 properties), n=2 (3 properties) n=1 (16 properties)

Q3 How satisfied or dissatisfied are you with this area? (n=18) PLEASE TICK (✓) ONE BOX ONLY					
Very satisfied	Satisfied	Neither satisfied nor dissatisfied	Dissatisfied	Very dissatisfied	Don't know
22%	56%	11%	0%	11%	0%

Q4	Have you experienced any of the following problems or issues neighbouring property or resident, over the last 3 years in this PLEASE TICK (\checkmark) ALL BOXES THAT APPLY		X <i>Y</i>
(1) F	Reports from your tenant(s) of persistent noisy / nuisance neighbours (2) Incidents of anti-social behaviour (3) Complaints from neighbours about your tenant(s) (4) Criminal activity (5) Other (please state in space provided below) <u>0 comments</u>	17% 25% 8% 17% *	please continue to Q5 if you have ticked any of the first 5 boxes
	(6) Not applicable	67%	please continue to Q7

(*omitted from % calculations)

Q5	Have the problem PLEASE TICK (\checkmark)	s / issues been resolved? (n=6) ONE BOX ONLY
	Yes	50%
	No	50%

Q6	Please describe what happened, in as much detail as possible, including whether the incident(s) was reported, to who and any action that was taken (remember all responses will be kept confidential). PLEASE WRITE IN THE SPACE PROVIDED BELOW
	<u>4 comments</u>
	(continue on a separate sheet if necessary)

Q7 Thinking about this area, do you feel any of the following are currently a problem for you and this area PLEASE TICK (✓) ONE BOX ONLY FOR EACH STATEMENT								
	Not a problem at all	Not a very big problem	A fairly big problem	A very big problem	Don't know			
Finding new tenants for the property you own or manage (n=17)	59%	35%	0%	6%	0%			
The property you own or manage remaining empty for long periods between tenancies (n=17)	65%	29%	6%	0%	0%			
High turnover of tenants in the property you own or manage (tenants not staying long) (n=17)	71%	24%	6%	0%	0%			
Long term empty properties (n=16)	63%	13%	6%	6%	13%			
Run-down properties (n=17)	47%	24%	0%	24%	6%			
Boarded up properties (n=17)	53%	24%	6%	12%	6%			
Low house prices (below market values) (n=16)	38%	25%	6%	25%	6%			
Low rent levels (n=16)	50%	31%	6%	13%	0%			
Badly managed privately rented properties by other private sector landlords / managing agents (n=17)	35%	18%	6%	6%	35%			
New tenants not being adequately referenced by other private sector landlords / managing agents (n=17)	35%	18%	6%	0%	41%			
Absentee landlords (n=17)	29%	18%	6%	0%	47%			
Poor perception of private landlords (n=16)	31%	19%	6%	6%	38%			
Your tenant(s) causing anti-social behaviour (n=17)	71%	12%	6%	0%	12%			
Your tenant(s) or property a victim of anti-social behaviour (n=17)	65%	12%	6%	12%	6%			
Problems in neighbouring properties affecting your tenant(s) or property (n=17)	59%	12%	6%	12%	12%			
Deliberate damage to a property or vehicle (vandalism, graffiti, fire) (n=17)	59%	18%	6%	12%	6%			
Drug related crime (drug use / drug dealing) (n=17)	53%	18%	0%	12%	18%			

Q8 If you have answered 'a fairly big problem' or 'a very big problem' to Q7 please could you provide some further details for example, the specific location(s), the impact this has on this area and you as a landlord / managing agent, how you think the problem(s) can be addressed. PLEASE WRITE IN THE SPACE PROVIDED BELOW

6 comments

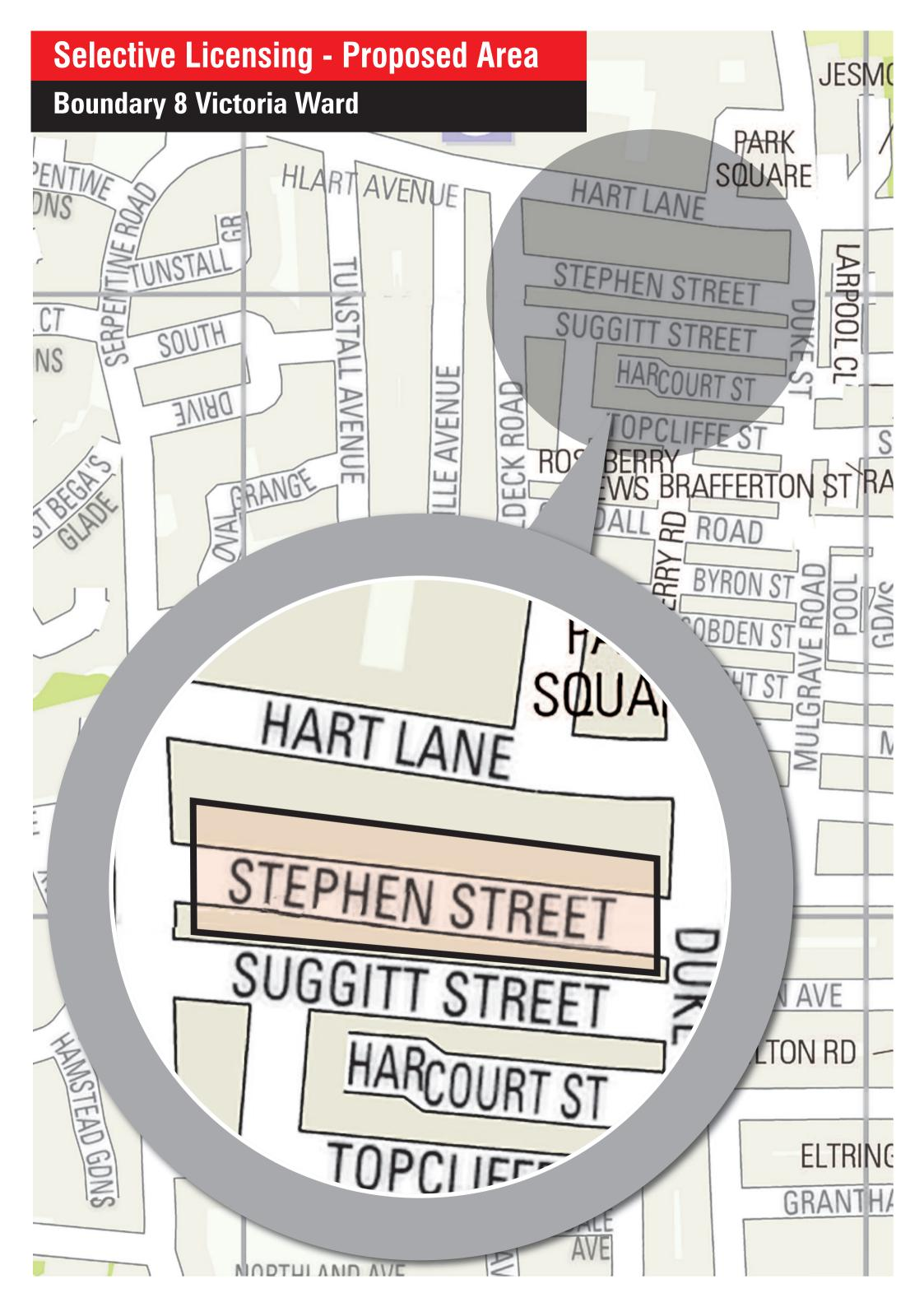
Q9 Do you agree or disagree that this area suffers from problems of low demand for housin difficulty finding tenants, empty properties, high turnover of occupancy and comparative low house prices and rent levels)? (n=17) PLEASE TICK (✓) ONE BOX ONLY								
	Agree	ree	Don't know					
	18%	65%		18%				
Q10	10 Thinking about this area, has the demand for your property over the last 2 years (n=17) PLEASE TICK (\checkmark) ONE BOX ONLY							
	Increased	Stayed the same	Decreased	Don't know				
	18%	65%	12%	6%				
Q11	Further to your response to Q10, please use the space provided below to explain why you think this is the case. PLEASE WRITE IN THE SPACE PROVIDED BELOW							
	11 comments							
			<i>, ,</i>					
			(continue on a	a separate sheet if necessary)				

Q12 Do you think that the introduction of selective licensing in this area will assist in ... PLEASE TICK (\checkmark) ONE BOX ONLY FOR EACH STATEMENT

	Yes	No	Don't know
Improving how privately rented properties are managed by other private sector landlords / managing agents (n=16)	31%	50%	19%
Ensuring all landlords / managing agents address incidents of nuisance / anti-social behaviour involving their tenant(s) (n=16)	31%	50%	19%
Ensuring all landlords / managing agents are operating within the law (n=16)	31%	56%	13%
Encouraging good management practices across the private rented sector (n=16)	38%	50%	13%
Improving the perception of private landlords (n=16)	19%	56%	25%
Offering support and guidance to landlords / managing agents (n=16)	19%	63%	19%
Improving the reputation of this area (n=16)	25%	56%	20%
Increasing demand for housing generally (n=16)	25%	56%	19%
Reducing the turnover of tenancies / people moving in on a short term basis (n=16)	19%	56%	25%
Improving the overall standard of privately rented properties (n=16)	31%	44%	25%

Q13 Having read the consultation information, do you agree or disagree with the proposal to introduce a Selective Licensing scheme in this area? (n=15) PLEASE TICK (✓) ONE BOX ONLY						
	Agree	13%				
	Disagree	87%				

Q14	Please explain why you agree or disagree with the proposals. PLEASE WRITE IN THE SPACE PROVIDED BELOW
	13 comments
	(continue on a constate sheat if personal)
	(continue on a separate sheet if necessary)



Part 1: Proposed Boundary 8 (n=15)

PLEASE ONLY ANSWER QUESTIONS BELOW IF YOU OWN OR MANAGE PROPERTY IN BOUNDARY 8

	ong have you owned or mai SE TICK (✓) ONE BOX ONLY		s area? (n=14)	
Less tha a year	n 1 year but less than 2 years	2 years but less than 5 years	Between 5 and 10 years	More than 10 years
Ó%	0%	21%	71%	7%

Q2 How many properties do you own or manage in this area? (n=14) PLEASE WRITE IN THE BOX BELOW

n=10 (1 property), n=3 (2 properties), n=1 (4 properties)

Q3 How satisfied or dissatisfied are you with this area? (n=14) PLEASE TICK (✓) ONE BOX ONLY								
Very satisfied	Satisfied	Neither satisfied nor dissatisfied	Dissatisfied	Very dissatisfied	Don't know			
0%	14%	7%	50%	29%	0%			

Q4Have you experienced any of the following problems or issues with your tenant(s) and / or a
neighbouring property or resident, over the last 3 years in this area? (n=14)
PLEASE TICK (✓) ALL BOXES THAT APPLY

 (1) Reports from your tenant(s) of persistent noisy / nuisance neighbours (2) Incidents of anti-social behaviour (3) Complaints from neighbours about your tenant(s) (4) Criminal activity (5) Other (please state in space provided below) <u>1 comment</u> 	57% 21%	please continue to Q5 if you have ticked any of the first 5 boxes
(6) Not applicable	14%	please continue to Q7

(*omitted from % calculations)

Q5	Have the problem PLEASE TICK (\checkmark)	s / issues been resolved? (n=12) ONE BOX ONLY
	Yes No	67% 33%

Q6	Please describe what happened, in as much detail as possible, including whether the incident(s) was reported, to who and any action that was taken (remember all responses will be kept confidential). PLEASE WRITE IN THE SPACE PROVIDED BELOW
	9 comments
	(continue on a separate sheet if necessary)

Q7 Thinking about this area, do you feel any of the following are currently a problem for you and this area PLEASE TICK (✓) ONE BOX ONLY FOR EACH STATEMENT								
	Not a problem at all	Not a very big problem	A fairly big problem	A very big problem	Don't know			
Finding new tenants for the property you own or manage (n=14)	7%	29%	29%	36%	0%			
The property you own or manage remaining empty for long periods between tenancies (n=13)	8%	31%	31%	31%	0%			
High turnover of tenants in the property you own or manage (tenants not staying long) (n=14)	7%	50%	7%	36%	0%			
Long term empty properties (n=14)	14%	7%	29%	43%	7%			
Run-down properties (n=14)	7%	7%	21%	43%	21%			
Boarded up properties (n=14)	7%	7%	21%	43%	21%			
Low house prices (below market values) (n=14)	7%	7%	14%	64%	7%			
Low rent levels (n=14)	7%	7%	36%	43%	7%			
Badly managed privately rented properties by other private sector landlords / managing agents (n=14)	7%	7%	14%	43%	29%			
New tenants not being adequately referenced by other private sector landlords / managing agents (n=14)	7%	7%	7%	36%	43%			
Absentee landlords (n=13)	8%	8%	15%	23%	46%			
Poor perception of private landlords (n=13)	0%	15%	0%	62%	23%			
Your tenant(s) causing anti-social behaviour (n=12)	50%	17%	17%	8%	8%			
Your tenant(s) or property a victim of anti-social behaviour (n=13)	0%	39%	15%	31%	15%			
Problems in neighbouring properties affecting your tenant(s) or property (n=13)	8%	8%	31%	23%	31%			
Deliberate damage to a property or vehicle (vandalism, graffiti, fire) (n=13)	8%	31%	15%	31%	15%			
Drug related crime (drug use / drug dealing) (n=13)	0%	8%	15%	46%	31%			

Q8 If you have answered 'a fairly big problem' or 'a very big problem' to Q7 please could you provide some further details for example, the specific location(s), the impact this has on this area and you as a landlord / managing agent, how you think the problem(s) can be addressed. PLEASE WRITE IN THE SPACE PROVIDED BELOW

9 comments

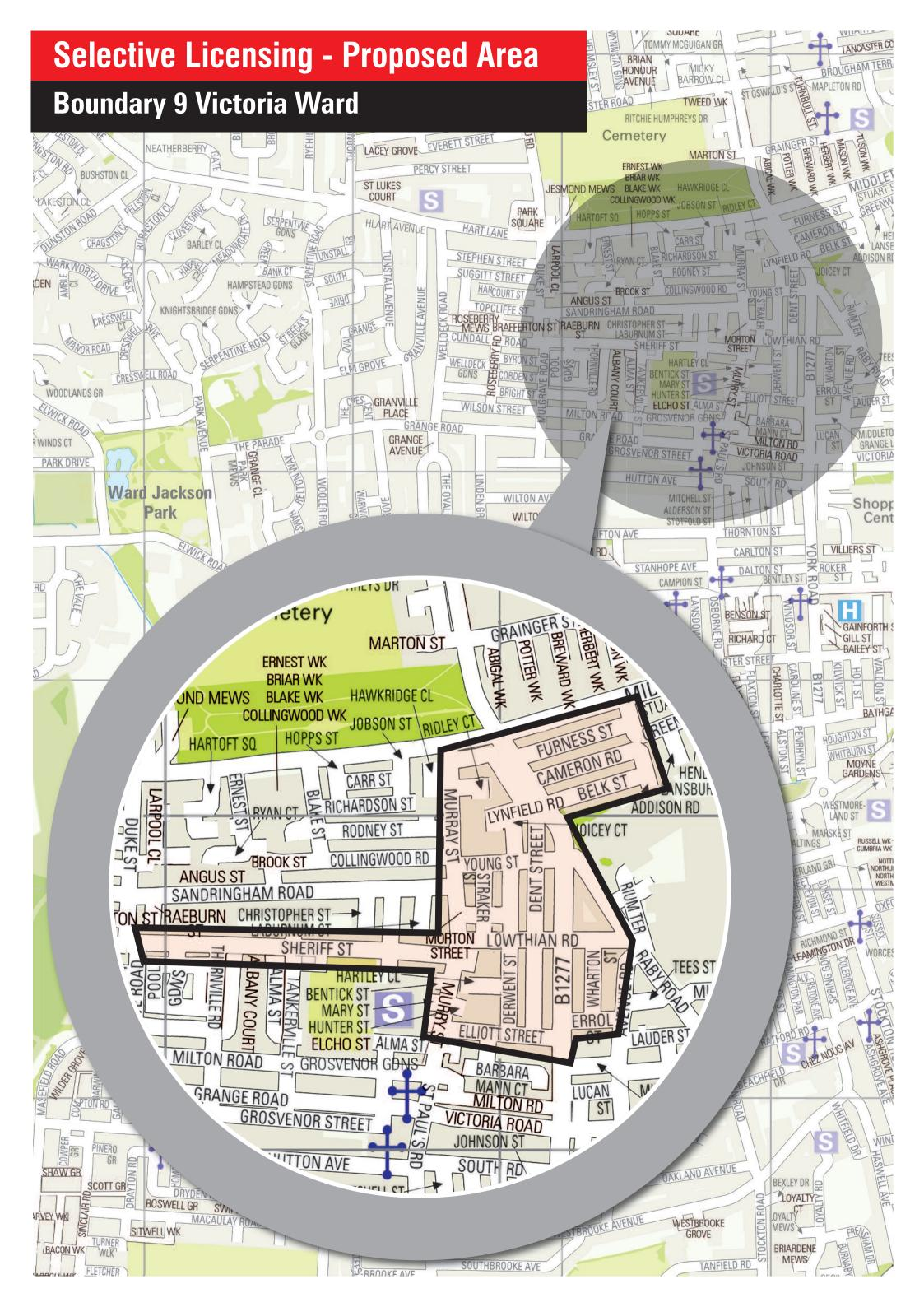
Q9	Do you agree or disagree that this area suffers from problems of low demand for housing (i.e. difficulty finding tenants, empty properties, high turnover of occupancy and comparatively low house prices and rent levels)? (n=14) PLEASE TICK (\checkmark) ONE BOX ONLY				
	Agree	Disag	ree	Don't know	
	57%	219		21%	
Q10	Thinking about this area, has the demand for your property over the last 2 years (n=14) PLEASE TICK (\checkmark) ONE BOX ONLY				
	Increased	Stayed the same	Decreased	Don't know	
	7%	43%	43%	7%	
	think this is the of PLEASE WRITE I	c ase . N THE SPACE PROVIDED BE	ELOW		
	9 comments				

Q12 Do you think that the introduction of selective licensing in this area will assist in ... PLEASE TICK (\checkmark) ONE BOX ONLY FOR EACH STATEMENT

	Yes	No	Don't know
Improving how privately rented properties are managed by other private sector landlords / managing agents (n=14)	43%	43%	14%
Ensuring all landlords / managing agents address incidents of nuisance / anti-social behaviour involving their tenant(s) (n=14)	43%	43%	14%
Ensuring all landlords / managing agents are operating within the law (n=14)	43%	50%	7%
Encouraging good management practices across the private rented sector (n=14)	43%	50%	7%
Improving the perception of private landlords (n=14)	21%	57%	21%
Offering support and guidance to landlords / managing agents (n=14)	36%	43%	21%
Improving the reputation of this area (n=14)	43%	43%	14%
Increasing demand for housing generally (n=14)	36%	50%	14%
Reducing the turnover of tenancies / people moving in on a short term basis (n=14)	29%	57%	14%
Improving the overall standard of privately rented properties (n=14)	29%	57%	14%

i	Having read the consultation information, do you agree or disagree with the proposal to introduce a Selective Licensing scheme in this area? (n=14) PLEASE TICK (\checkmark) ONE BOX ONLY			
	Agree	43%		
	Disagree	57%		

Q14	Please explain why you agree or disagree with the proposals. PLEASE WRITE IN THE SPACE PROVIDED BELOW
	11 comments
	(continue on a separate sheet if necessary)



Part 1: Proposed Boundary 9 (n=59)

PLEASE ONLY ANSWER QUESTIONS BELOW IF YOU OWN OR MANAGE PROPERTY IN BOUNDARY 9

	long have you owned SE TICK (✓) ONE BC		perty in this ar	rea? (n=54)	
Less tha a year	0.000	•	but less years	Between 5 ar 10 years	nd More than 10 years
6%	7%	13	8%	56%	19%
	many properties do y SE WRITE IN THE BO	DX BELOW			
		6 (1 property), n=6 (2 (4 properties), n=1 (n=1 (9 properti	5 properties), n	=1 (6 propertie	
	satisfied or dissatisf SE TICK (✓) ONE BC ed Satisfied		is area? (n=5 Dissatisfied		satisfied Don't know
15%	26%	29%	22%	99	% 0%
neigh PLEA	bouring property or SE TICK (✓) ALL BO m your tenant(s) of pe	resident, over the XES THAT APPLY	last 3 years in ance neighbou social behavio	n this area? (rs 27% ur 31% s) 8% (p	our tenant(s) and / or a n=49) lease continue to Q5)
	Other (pl	ease state in space	provided below <u>3 commen</u>	,	

(*omitted from % calculations)

Q5	Have the problem	s / issues been resolved? (n=18)
	PLEASE TICK (✓)	ONE BOX ONLY
	Yes	61%
	No	39%

Not applicable 59% (please continue from Q7)

Q6	Please describe what happened, in as much detail as possible, including whether the incident(s) was reported, to who and any action that was taken (remember all responses will be kept confidential). PLEASE WRITE IN THE SPACE PROVIDED BELOW
	18 comments
	(continue on a separate sheet if necessary)

Q7 Thinking about this area, do you feel any of the this area PLEASE TICK (✓) ONE BOX ONLY FOR EACH S		-	ently a pro	blem for y	ou and
	Not a problem at all	Not a very big problem	A fairly big problem	A very big problem	Don't know
Finding new tenants for the property you own or manage (n=54)	20%	33%	22%	20%	4%
The property you own or manage remaining empty for long periods between tenancies (n=54)	32%	32%	22%	14%	0%
High turnover of tenants in the property you own or manage (tenants not staying long) (n=54)	33%	41%	13%	11%	2%
Long term empty properties (n=54)	32%	35%	11%	15%	7%
Run-down properties (n=51)	26%	29%	14%	20%	12%
Boarded up properties (n=55)	26%	29%	11%	22%	13%
Low house prices (below market values) (n=54)	13%	22%	24%	33%	7%
Low rent levels (n=52)	15%	35%	21%	21%	8%
Badly managed privately rented properties by other private sector landlords / managing agents (n=54)	20%	28%	11%	22%	19%

23%

20%

24%

70%

43%

34%

43%

21%

24%

26%

15%

26%

23%

17%

15%

11%

13%

4%

8%

15%

15%

15%

15%

13%

8%

11%

13%

15%

26%

30%

24%

4%

11%

15%

11%

Drug related crime (drug use / drug dealing) (n=54)30%19%13%17%22%Q8If you have answered 'a fairly big problem' or 'a very big problem' to Q7 please could you
provide some further details for example, the specific location(s), the impact this has on this
area and you as a landlord / managing agent, how you think the problem(s) can be addressed.
PLEASE WRITE IN THE SPACE PROVIDED BELOW

32 comments

New tenants not being adequately referenced by other

private sector landlords / managing agents (n=53)

Your tenant(s) causing anti-social behaviour (n=53) Your tenant(s) or property a victim of anti-social

Problems in neighbouring properties affecting your

Deliberate damage to a property or vehicle (vandalism,

Poor perception of private landlords (n=54)

Absentee landlords (n=54)

tenant(s) or property (n=53)

behaviour (n=53)

graffiti, fire) (n=54)

Q9	Do you agree or disagree that this area suffers from problems of low demand for housing (i.e. difficulty finding tenants, empty properties, high turnover of occupancy and comparatively low house prices and rent levels)? (n=55) PLEASE TICK (\checkmark) ONE BOX ONLY				
	Agree	Disag	ree	Don't know	
	44% 3			22%	
Q10	Thinking about this area, has the demand for your property over the last 2 years (n=54) PLEASE TICK (\checkmark) ONE BOX ONLY				
	Increased	Stayed the same	Decreased	Don't know	
	4%	59%	22%	15%	
Q11	think this is the o	esponse to Q10, please use t case. IN THE SPACE PROVIDED BE		low to explain why you	
	<u>30 commenta</u>				
			(continue on a	a separate sheet if necessary)	

Q12 Do you think that the introduction of selective licensing in this area will assist in ... PLEASE TICK (✓) ONE BOX ONLY FOR EACH STATEMENT

	Yes	No	Don't know
Improving how privately rented properties are managed by other private sector landlords / managing agents (n=54)	24%	56%	20%
Ensuring all landlords / managing agents address incidents of nuisance / anti-social behaviour involving their tenant(s) (n=52)	21%	54%	25%
Ensuring all landlords / managing agents are operating within the law (n=52)	33%	46%	21%
Encouraging good management practices across the private rented sector (n=52)	29%	52%	19%
Improving the perception of private landlords (n=52)	23%	58%	19%
Offering support and guidance to landlords / managing agents (n=52)	29%	52%	19%
Improving the reputation of this area (n=52)	27%	56%	17%
Increasing demand for housing generally (n=52)	15%	62%	23%
Reducing the turnover of tenancies / people moving in on a short term basis (n=52)	17%	62%	21%
Improving the overall standard of privately rented properties (n=52)	25%	56%	19%

Q13 Having read the consultation information, do you agree or disagree with the proposal to introduce a Selective Licensing scheme in this area? (n=48) PLEASE TICK (✓) ONE BOX ONLY Agree 29% Disagree 71%

Q14	Please explain why you agree or disagree with the proposals. PLEASE WRITE IN THE SPACE PROVIDED BELOW
	48 comments
	(continue on a separate sheet if necessary)

Part 2: General Questions PLEASE ANSWER <u>ALL QUESTIONS AS FULLY AS YOU CAN</u>

	SE ANSWER ALL QUESTIONS AS FULLT AS TOU CAN
Q15	Are there any streets that you think should be removed from the proposed scheme? Please list these streets and explain the reason(s) for this. PLEASE WRITE IN THE SPACE PROVIDED BELOW
	65 comments
	(continue on a separate sheet if necessary)
Q16	Are there any additional streets across the town which you think may benefit from selective licensing being introduced? Please list these streets and explain the reason(s) for this. PLEASE WRITE IN THE SPACE PROVIDED BELOW
	<u>32 comments</u>
	(continue on a separate sheet if necessary)
Q17	Do you think the Council should intervene in areas suffering from low housing demand and / or anti-social behaviour? (n=110) PLEASE TICK (✓) ONE BOX ONLY Yes 78% No 12% Don't know 10%
Q18	What other action do you consider the Council and / or its partners could take to ensure all landlords are acting within the law and taking all reasonable steps to manage their properties effectively? PLEASE WRITE IN THE SPACE PROVIDED BELOW
	73 comments
	(continue on a separate sheet if necessary)
	· · · · · · · · · · · · · · · · · · ·
Q19	Do you have any further comments about the proposed Selective Licensing scheme. PLEASE WRITE IN THE SPACE PROVIDED BELOW
	61 comments

Part 3: Contact Details PLEASE ANSWER QUESTION 20, QUESTION 21 IS OPTIONAL

Q20	Are you a landlord and / or managing / letting agent? (n=122) PLEASE TICK (✓) ONE BOX ONLY					
	Landlord	86%	Managing / Letting Agent	6%	Both 8	3%
004	Diagon marchid		t datalla kalawi (
Q21	with the provision	ns of the Data Pro	t details below (any persona btection Act 1998, it will be stored ed to any third party)			
	Contact Name:	:				
	Company Nam	ne:				
	Address:					
	Postcode:					
	Telephone Nur	mber:				
	Email Address					

How to find out more...

If you would like to know more about the selective licensing proposals, have any questions or need any assistance with completing the questionnaire please call into one of the drop in sessions below where you will be able to speak informally with a member of staff. Alternatively you can contact us direct on @01429 523328 or send us an email to <u>selectivelicensing@hartlepool.gov.uk</u>.

Central Library, York Road, TS26 9DE

Thursday 28th August between 10:30am - 5:30pm

Mill House Leisure Centre, Raby Road, TS24 8AR

Wednesday 20th August between 12:30pm - 2:00pm

Hartlepool Supporters Club, Duke Street, TS26 8PS

Tuesday 2nd September between 6:00pm - 7:30pm

The Annexe, Wharton Terrace, TS24 8NS

Thursday 4th September between 10:30am - 1:30pm

Belle Vue Community, Sports and Youth Centre, Kendal Road, TS25 1QU

Wednesday 24th September between 6:00pm - 7:30pm

The deadline for all responses is 28th September 2014.

Thank you very much for your time and input Please post your questionnaire back to us in the envelope provided (no stamp required)



What is this consultation about?

The Council is considering whether to introduce a new licensing scheme, which would require private landlords owning properties in certain areas of the town to obtain a licence to rent out their property.

There are nine areas across the town that we are proposing should be in the Selective Licensing scheme. The map enclosed shows the area that is likely to affect you the most.

It is important we understand any problems in these areas resulting from the way private rented properties are managed and whether local residents, businesses and other key stakeholders who live and / or operate in these areas feel a Selective Licensing scheme is required. It is also important to establish if the introduction of a scheme is the most appropriate action to take, to assist with reducing or eliminating the problems.

How do I have my say?

We are seeking to engage with all those who could be affected by the proposed licensing scheme and welcome your views and opinions. We would therefore be very grateful if you could spare around **ten minutes** to complete the questionnaire and return it in the pre-paid envelope provided (no stamp required).

Alternatively the questionnaire can be filled in online using the link below or scan the QR code with a smartphone to go directly to the site.

www.surveymonkey.com/s/hbc-selectivelicensing-business14

The deadline for all responses is **<u>12th October 2014</u>**



Everything you tell us in your answers to this questionnaire will be kept **confidential** and **anonymous**. The information you provide will be held securely and will not be passed on to anyone else or disclosed to any other organisations. It will not be used for any purposes other than this consultation. Please rest assured that no-one will be able to identify you or your views in the analysis of this consultation or the final report.

Your answers will help the Council form a decision about the way forward with the proposed scheme.

If you would like this information in another language or format please ask us.



What is Selective Licensing?

Selective licensing can be used by the Council where it can be proven that an area is suffering significant and persistent problems caused by anti-social behaviour and some or all of the private landlords within the area are failing to take appropriate action to combat the problem and / or the area is, or likely to become, an area of low housing demand.

All private landlords renting properties in the specific areas covered by the scheme would need to hold a licence, for each property, in order to begin to or continue to operate. A landlord would be charged a fee for a licence for each property covered by the scheme. Anyone that lives in a house or flat that they own would not need a licence neither would a business premises under selective licensing.

To qualify for a licence, a landlord must be able to demonstrate that they are acting within the law and are taking all reasonable steps to manage their properties effectively.

Penalties for either renting out a property without a licence, or failing to comply with the licence conditions imposed, can be pursued by the Council. This can include a fine and in extreme circumstances, the Council can take over the management of the property.

It aims to raise the standards of privately rented properties that fail to meet satisfactory levels of property and tenancy management, as well as working and supporting landlords with property and tenancy related issues.

Selective licensing can be used alongside other initiatives to help improve the way private rented properties are managed by landlords and encourage best practice.

Please visit the Council's website for further details about selective licensing: <u>www.hartlepool.gov.uk/selectivelicensing</u>

Part 1: Consultation Questionnaire

Q1 What is the name <u>or</u> postcode of the street your business is in? PLEASE WRITE IN THE SPACE PROVIDED BELOW (BUSINESS DETAILS NOT REQUIRED) A total of 8 responses were received in total from boundaries 2, 3, 7 and 9

for office use only

Q2 How long have you operated at this address? (n=8) PLEASE TICK (✓) ONE BOX ONLY				
Less than a year	1 year but less than 2 years	2 years but less than 5 years	Between 5 and 10 years	More than 10 years
12.5%	12.5%	12.5%	12.5%	50%

Q3 How satisfied or dissatisfied are you with the area generally? (n=8) PLEASE TICK (✓) ONE BOX ONLY				
Very satisfied	Satisfied	Neither satisfied nor dissatisfied	Dissatisfied	Very dissatisfied
0%	37.5%	37.5%	12.5%	12.5%

Q4	resident, in the ar	ea, over the social behav	oblems or issues with neighbouring residential properties or last 3 years (for example, persistent noisy / nuisance riour, criminal activity)? (n=8) NLY
	Yes	62.5%	(please continue to Q5)
	No	37.5%	(please continue from Q7)

Q5	Have the problems PLEASE TICK (✓) C	/ issues been resolved? (n=4) DNE BOX ONLY
	Yes	75%
	No	25%

Q6	Please describe what happened, in as much detail as possible, including whether the incident(s) was reported, to who and any action that was taken (remember all responses will be kept confidential). PLEASE WRITE IN THE SPACE PROVIDED BELOW
	4 comments
	(continue on a separate sheet if necessary)

Q7 Thinking about the area, do you fee PLEASE TICK (✓) ONE BOX ONLY I					
	Not a problem at all	Not a very big problem	A fairly big problem	A very big problem	Don't know
People not wanting to move in to the area (n=8)	25%	12.5%	12.5%	25%	25%
High turnover of tenancies / people moving in on a short term basis (n=8)	0%	25%	12.5%	37.5%	25%
People not wanting to stay in the area (n=7)	14%	14%	0%	43%	29%
Long term empty properties (n=8)	0%	25%	0%	50%	25%
Run down properties (n=8)	12.5%	25%	12.5%	50%	0%
Boarded properties (n=8)	12.5%	25%	12.5%	37.5%	12.5%
Low demand for properties (n=8)	0%	25%	25%	25%	25%
Low house prices (below market value) (n=8)	0%	12.5%	25%	37.5%	25%
Low rent levels (n=8)	0%	25%	12.5%	25%	37.5%
Badly managed privately rented homes (n=8)	12.5%	12.5%	12.5%	25%	37.5%
Poor standard of private rented properties generally (n=8)	0%	25%	12.5%	37.5%	25%
Poor housing service continually offered by private sector landlords / managing agents (n=8)	0%	25%	12.5%	25%	37.5%
New tenants not being adequately referenced (n=8)	0%	25%	12.5%	25%	37.5%
Absentee landlords (n=8)	12.5%	12.5%	0%	12.5%	62.5%
Poor perception of private landlords (n=8)	0%	12.5%	25%	25%	37.5%
Persistent noisy / nuisance neighbours (n=7)	29%	14%	0%	29%	29%
Deliberate damage to a property or vehicle (vandalism, graffiti, fire) (n=7)	14%	29%	14%	43%	0%
Regular incidents of anti-social behaviour (n=8)	12.5%	25%	12.5%	25%	25%
Drug related crime (drug use / drug dealing) (n=8)	12.5%	12.5%	12.5%	37.5%	25%

Q8 If you have answered 'a fairly big problem' or 'a very big problem' to Q7 please could you provide some further details for example, the specific location(s), the impact this has on the area and local residents, how you think the problem(s) can be addressed. PLEASE WRITE IN THE SPACE PROVIDED BELOW

3 comments

Q9 Do you think that the introduction on PLEASE TICK (✓) ONE BOX ONLY F			prove
	Yes	No	Don't know
People not wanting to move in to the area (n=7)	14%	71%	14%
High turnover of tenancies / people moving in on a short term basis (n=6)	17%	67%	17%
People not wanting to stay in the area (n=7)	14%	57%	29%
Long term empty properties (n=7)	43%	43%	14%
Run down properties (n=7)	43%	43%	14%
Boarded properties (n=7)	29%	43%	29%
Low demand for properties (n=7)	29%	29%	43%
Low house prices (below market value) (n=7)	29%	43%	29%
Low rent levels (n=6)	17%	67%	17%
Badly managed privately rented homes (n=7)	57%	29%	14%
Poor standard of private rented properties generally (n=7)	57%	29%	14%
Poor housing service continually offered by private sector landlords / managing agents (n=7)	43%	43%	14%
New tenants not being adequately referenced (n=7)	43%	43%	14%
Absentee landlords (n=7)	14%	57%	29%
Poor perception of private landlords (n=7)	43%	29%	29%
Persistent noisy / nuisance neighbours (n=7)	14%	43%	43%
Deliberate damage to a property or vehicle (vandalism, graffiti, fire) (n=7)	14%	57%	29%
Regular incidents of anti-social behaviour (n=7)	14%	43%	43%
Drug related crime (drug use / drug dealing) (n=7)	29%	43%	29%

Q10 Thinking about landlords renting out properties in the local area, how many do you think act responsibly in managing their properties? (n=7) PLEASE TICK (✓) ONE BOX ONLY

All landlords	Most landlords	Some landlords	No landlords	Don't know
0%	29%	43%	0%	29%

Q11 Do you think the Council should introduce selective licensing to have more control over the way that private landlords manage their properties? (n=7) PLEASE TICK (✓) ONE BOX ONLY Yes 57% No 43% Don't know 0%

Q12	Overall, do you think that introducing selective licensing will have a positive impact on private rented properties in the area? (n=7) PLEASE TICK (\checkmark) ONE BOX ONLY			
	Yes	29%		
	No	57%		
	Don't know	14%		

 Q13
 Are there any streets that you think should be removed from the proposed scheme? Please list these streets and explain the reason(s) for this.

 PLEASE WRITE IN THE SPACE PROVIDED BELOW

 1 comment

 (continue on a separate sheet if necessary)

 Q14
 Are there any additional streets which you think may benefit from selective licensing being introduced? Please list these streets and explain the reason(s) for this. (n=)

 PLEASE WRITE IN THE SPACE PROVIDED BELOW
 0 comments

 0 comments
 (continue on a separate sheet if necessary)

Q15	Please select one of the statements below based on your <u>overall</u> assessment of our proposals. (n=7) PLEASE TICK (✓) ONE BOX ONLY	
	I support the introduction of a Selective Licensing scheme in the area proposed	57%
	I do not support the introduction of a Selective Licensing scheme in the area proposed	43%
	Don't know	0%

Q16	Please use the space provided below for any further comments about our proposed Selective Licensing scheme. PLEASE WRITE IN THE SPACE PROVIDED BELOW
	<u>1 comments</u>
	(continue on a separate sheet if necessary)

Part 2: Contact Details

Q17	Please provide your contact details below (any personal information you provide will be held in with the provisions of the Data Protection Act 1998, it will be stored securely and only used for the purpose consultation. It will not be disclosed to any third party)		
	Contact Name:		
	Business Name:		
	Address:		
	Postcode:		
	Telephone Number:		
	Email Address:		

How to find out more...

If you would like to know more about the selective licensing proposals, have any questions or need any assistance with completing the questionnaire please call into our drop in session below where you will be able to speak informally with a member of staff. Alternatively you can contact us direct on @01429523328 or send us an email to @selectivelicensing@hartlepool.gov.uk.

Belle Vue Community Centre, Kendal Road Wednesday 24th September between 6.00pm – 7.30pm

The deadline for all responses is **<u>12th October 2014</u>**